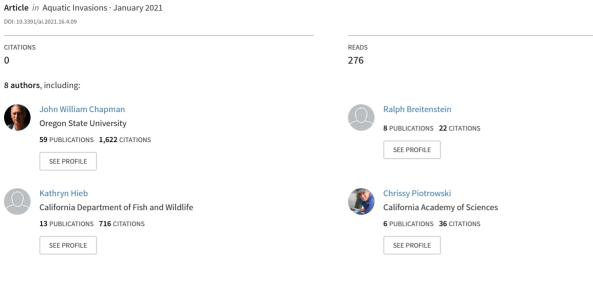
See discussions, stats, and author profiles for this publication at: https://www.researchgate.net/publication/355851104

A doubled down invasion of the northeast Pacific by the Asian mud shrimp, Upogebia major and its coevolved bopyrid isopod parasite, Orthione griffenis



Some of the authors of this publication are also working on these related projects:





### **Review Article**

# A doubled down invasion of the northeast Pacific by the Asian mud shrimp, Upogebia major and its coevolved bopyrid isopod parasite, Orthione griffenis

John W. Chapman<sup>1,\*</sup>, Jingchun Li<sup>2,3</sup>, Michael F. McGowan<sup>4</sup>, Ralph A. Breitenstein<sup>5</sup>, Ralph Appy<sup>6</sup>, Kathryn A. Hieb<sup>7</sup>, Christina N. Piotrowski<sup>8</sup> and Leanne E. Elder<sup>2</sup>

<sup>1</sup>Department of Fisheries and Wildlife, Hatfield Marine Science Center, Oregon State University, 2030 SE Marine Science Dr., Newport OR 97366, USA

<sup>2</sup>Museum of Natural History, University of Colorado Boulder, 265 UCB, Boulder, CO 80309, USA

<sup>3</sup>Department of Ecology and Evolutionary Biology, University of Colorado Boulder, 1900 Pleasant Street, Boulder, CO 80309, USA <sup>4</sup>Berkeley, CA, USA

<sup>5</sup>College of Earth, Ocean and Atmospheric Sciences, Hatfield Marine Science Center, Oregon State University, 2030 Marine Science Dr., Newport OR 97366, USA

<sup>6</sup>Cabrillo Marine Aquarium, 3720 Stephen M. White Drive, San Pedro, CA 90731, USA

<sup>7</sup>California Department of Fish and Wildlife, Bay-Delta Region, 2109 Arch-Airport Road, Suite 100, Stockton, CA 95206, USA

<sup>8</sup>Invertebrate Zoology and Geology, California Academy of Sciences, 55 Music Concourse Drive, Golden Gate Park, San Francisco, CA 94118, USA Author e-mails: *john.chapman@oregonstate.edu (JWC)*, *Jingchun.Li@Colorado.EDU (JL)*, *maristics@comcast.net (MFM)*,

ralph.breitenstein@gmail.com (RAB), r.appy@cox.net (RA), kathy.hieb@wildlife.ca.gov (KAH), cpiotrowski@calacademy.org (CNP), Leanne.Elder@Colorado.EDU (LEE)

\*Corresponding author

Citation: Chapman JW, Li J, McGowan MF, Breitenstein RA, Appy R, Hieb KA, Piotrowski CN, Elder LE (2021) A doubled down invasion of the northeast Pacific by the Asian mud shrimp, *Upogebia major* and its coevolved bopyrid isopod parasite, *Orthione griffenis. Aquatic Invasions* 16(4): 721–749, https://doi.org/10.3391/ai.2021.16.4.09

Received: 26 July 2020 Accepted: 10 May 2021 Published: 3 August 2021

Thematic editor: Joana Dias

**Copyright:** © Chapman et al. This is an open access article distributed under terms of the Creative Commons Attribution License (Attribution 4.0 International - CC BY 4.0).

**OPEN ACCESS** 

## Abstract

Dramatic declines of the native northeast Pacific mud shrimp, Upogebia pugettensis over the last three decades have occurred in response to intense infestations by the Asian bopyrid isopod parasite, Orthione griffenis, that was introduced in the 1980s. We report herein the arrival of the Asian mud shrimp, Upogebia major, in San Francisco Bay no later than 2006. Complications of identifying juvenile U. major and inefficiencies of collecting mature and readily identified specimens recovered by conventional sampling devices are likely to have delayed its identification and discovery. U. major is less vulnerable to O. griffenis and is displacing or replacing U. pugettensis in its present 200 km range to the north and south of San Francisco Bay. Upogebia major, as a coevolved alternative host, assures persistence of O. griffenis in this region even where native species extinctions occur and can potentially expand to all habitats that are presently invaded by O. griffenis (Alaska to Baja California Norte). The individual and combined O. griffenis and U. major invasions thus threaten U. pugettensis in particular and all other native Upogebia species occurring north of Mexico. Our review of Upogebia taxonomy for a key to species revealed a previously reported 1912 invasion of San Francisco Bay by Upogebia affinis that was in error; hence, the introduction of U. major is the first confirmed gebiid invasion in the world. Greater resolution of U. major natural history and timing of its invasion is needed to test whether it evaded present vector management efforts. Intervention is warranted to limit the doubled down U. major and O. griffenis invasion and to conserve U. pugettensis and other native Upogebia species from ecological or absolute extinction in the coming decades.

Key words: California, vectors, Decapoda, estuary, taxonomy, conservation, extinction



### Introduction

San Francisco Bay, California is among the most intensely invaded and modified estuaries in the world (Cohen and Carlton 1998; Nichols et al. 1986). Moreover, nonindigenous species of Northeastern Pacific estuaries pose significant threats to human health, the economy, and the environment and attempts to eradicate these species after they become established are costly and often unsuccessful (Scianni et al. 2019). Vector management remains the most effective first defense from the ecological and economic costs of nonindigenous species (Williams et al. 2013) while nonindigenous species that can escape from vector management efforts and that have the greatest environmental or economic effects are of the greatest concern (Lowe et al. 2000).

Upogebia pugettensis (Dana, 1852) was the only confirmed Upogebia species occurring on the western North American coast north of Morro Bay, California (Williams 1986). Upogebia pugettensis live in permanent mud lined burrows (Thompson 1972) even in rocky areas, and form dense burrow galleries in intertidal estuary mudflats. Upogebia pugettensis are classified as ecosystem engineers (D'Andrea and DeWitt 2009; Dumbauld et al. 2021) due to their intertidal burrows and burrowing activities in estuary mudflats. All Upogebia, including U. pugettensis, expand effective estuary sediment surface areas (Chapman and Carter 2014) and circulate oxygenated water deep into suboxic subsurface sediments (Thompson and Pritchard 1969; Thompson 1972). Upogebia burrowing accelerates sediment remineralization and can dominate estuary biogeochemistry (D'Andrea and Dewitt 2009; Pascal et al. 2019). Upogebia pugettensis also support broad diversities of obligate and facultative commensal species (Chapman et al. 2012). Alterations of major burrowing shrimp populations are therefore also major alterations of the estuary ecosystems that they dominate (Dumbauld et al. 2021).

All major *U. pugettensis* populations that have been examined (southern British Columbia to Morro Bay, California) since the early 2000s have declined dramatically due to effective castration and reproductive losses to the introduced Asian bopyrid isopod parasite, *Orthione griffenis* Markham, 2004 (Smith et al. 2008; Griffen 2009; Dumbauld et al. 2011, 2021; Chapman et al. 2012; Repetto and Griffen 2011; Chapman and Carter 2014; Asson et al. 2017; Dumbauld and Bosley 2018). Chapman et al. (2012) concluded that *U. pugettensis* were extinct in the San Francisco Bay area after they did not find them in multiple intertidal surveys. Chapman et al. (2012) did not survey the subtidal benthos, where *U. pugettensis* have seldom been reported. The severe declines of previously abundant intertidal *U. pugettensis* in San Francisco Bay area and all other estuaries from British Columbia to Morro Bay, nevertheless, places *O. griffenis*, the species responsible for its extirpation, also, as an ecosystem engineer.



We discovered a new Upogebia species in San Francisco Bay from two mature males recovered from San Pablo Bay (in San Francisco Bay, California) in sediments pumped from a 10 m depth area by US Army Corps dredge, Essayons, on 6/10/2010 (McGowan 2010; McGowan et al. 2012). We tentatively identified these subtidal Upogebia, that were the second most abundant invertebrate in the Essayons spoils and that were clearly not the native U. pugettensis, as the Asian Upogebia major (de Haan, 1841). Risks of overestimating the distribution ranges of species or of incorrectly assigning species with the status of "non-indigenous" occur however, where identifications are not confirmed by thorough taxonomic investigations (Simon et al. 2019). We therefore attempted a more conclusive identification of this newly discovered species, which required female specimens and a review of the world taxonomy of Upogebia. Our review was needed also to test previous conclusions of massive U. pugettensis declines, based almost entirely on surveys of intertidal estuary mudflats, and to reexamine a previously assessed "failed introduction" of the western Atlantic, Upogebia affinis (Say, 1818) into San Francisco Bay.

With the exception of *U. affinis*, the predominantly intertidal *U. pugettensis* were the only previously reported *Upogebia* in San Francisco Bay (Ricketts et al. 1985; Dumbauld et al. 1996; Kuris et al. 2007; Jensen 2014). *Upogebia affinis* were exceptional because Williams (1986) reported them from the 1912–13 US Fisheries Commission research vessel, "*Albatross*", survey of San Francisco Bay, they were the only subtidal *Upogebia* collected in the *Albatross* survey and also, they were the only species other than *U. pugettensis* reported between Morro Bay, California and Prince William Sound, Alaska (Williams 1986). Cohen and Carlton (1995) included *U. affinis* in their list of "earlier inoculations into the San Francisco Bay estuary". Fofonoff et al. (2021) proposed this same *U. affinis* record was "a failed introduction" (introduced but did not sustain reproductive populations).

Whether the mature, abundant *Essayons Upogebia* were an overlooked native species or a recently exploding population of cryptic origins and history were, initially, open questions. *Upogebia* have been relatively rare in the last 100 years of samples from San Francisco Bay (Shaeffer et al. 2007, herein). Nearly all sampling from the subtidal San Francisco Bay benthos in the last 100 years however, has been by conventional devices which seldom penetrate more than 20 cm below the sediment surface (Nichols 1973). *Upogebia* can burrow to more than two meters below the sediment surface (Thompson 1972; Kinoshita et al. 2002) where they are beyond the reach of conventional sampling devices. The up to 28.6 m reach of the *Essayons* is deeper than all other benthic sampling devices and is therefore more suited for collecting deep burrowing subtidal *Upogebia*.

The abundant *Upogebia* from the *Essayons* spoils thus potentially contradicted Chapman et al.'s (2012) conclusions of local *U. pugettensis* extinctions. Depending on how long these new *Upogebia* had been overlooked,



their discovery opened to question whether the introduction of the western Atlantic *U. affinis* into San Francisco Bay was a "failed" introduction or whether another new invader had escaped through existing vector management efforts. The *Upogebia* collected by the *Essayons*, if verified to be of Asian origins, were also significant as a previously unrecognized alternative host for *O. griffenis* that could assure persistence of *O. griffenis* even where they extirpate native *Upogebia* species. We partially address these questions in this report.

## Materials and methods

We reviewed nearshore northeastern Pacific and global Upogebia taxonomy to clearly identify and distinguish the Essayons Upogebia from all other Upogebia species of the world. Our review included the natural history, ecology and population biology of northeastern Pacific nearshore Upogebia to assess the additional risks of this new Upogebia to native species if it proved to be introduced. We surveyed Upogebia populations in major California estuaries to assess the range of this new species, to establish a baseline for tracking its present and future distribution and to verify the distributions of intertidal Upogebia species north of Mexico that are likely to occur within its range. Our field surveys included direct sampling, correspondences, personal communications, published and gray literature, and on-line postings and databases (i.e. GBIF 2019; iNaturalist 2019; UMLAW 2019; Fofonoff et al. 2021; Ahyong et al. 2020). We also surveyed invertebrate collections in the Los Angeles County Museum of Natural History, Los Angeles, CA (NHMLAC), the California Academy of Sciences, Invertebrate Zoology, San Francisco, CA (CASIZ), the Smithsonian Institution, Invertebrate Zoology, National Museum of Natural History, Suitland, MD (NMNH) the Moss Landing Benthic Lab., Moss Landing Marine Laboratory, Moss Landing, CA and the California Department of Fish and Wildlife, Stockton, CA (CDFW 2019) reference collections.

We compared the *Essayons Upogebia* with the other recognized nearshore coastal California species, *Upogebia macginitieorum* Williams, 1986, with *U. pugettensis* with *Upogebia affinis* (as conceived by Williams 1993) and with the 4 San Francisco Bay *U. affinis* specimens reported in Williams (1986). Williams (1993, p. 5) reasserted the possible East Pacific introduction of *U. affinis. Upogebia felderi* Williams, 1993, of the Western Gulf of Mexico and *U. paraffinis* Williams, 1993, of Ceará to São Paulo, Brazil, that Williams separated from *U. affinis* narrowed the potential sources of the San Francisco Bay *U. affinis* collection notes and data to verify their specific status within the new *U. affinis* complex and their north Atlantic origins.

We included a photo illustrated key and notes in our correspondences and presentations (Chapman and Breitenstein 2017) that is included herein



to facilitate identifications and public outreach. Photos in the amended key are from a Canon 5D camera focused through an MP-E 65 mm macro lens or through an EF 24-105 mm macro lens attached to a stereo-microscope at 1-20X magnifications. Depth of field was increased by Helicon Focus assemblies of composited, stacked images. We also summarize confirmed and critical *Upogebia* species records in Figure 1, Supplementary material Table S1, confirmed plus reported *U. pugettensis*, *U. macginieorum*, *O. griffenis* and the native bopyrid, *Phyllodurus abdominalis* Stimpson, 1857 in Table S1. The photographs of *U. affinis* from Oyster Bay Harbor, Oyster Bay, New York, in the key (Figure 2) are in place of our low-quality photographs of the San Francisco Bay *U. affinis* specimens in the NMNH collections (Figure S1).

We sampled for U. major, U. macginitieorum and U. pugettensis among California estuaries by yabby pump (Manning 1975), in low density populations ( $\sim < 10 \text{ m}^{-2}$ ) and by hand held cores or shoveled excavations among higher density (~> 10 m<sup>-2</sup>) populations. Appendages of all field collected specimens were preserved on the day of recovery in 70% ETOH for genetic analyses. Voucher specimens from our surveys are deposited in the NHMLAC, CASIZ and the Museum of Natural History, University of Colorado Boulder, Boulder, CO (UCM) museum collections and our notes and reported records of field collected shrimp are summarized in Table S1 and Appendix 1. Field collected shrimp were rinsed of adhering sediments and examined "fresh" or frozen (to fix and prevent escapes of mobile parasites). The shrimp were then thawed and inspected directly for bopyrid isopod parasites and other external commensals, then washed to dislodge parasites under the carapace. The wash water was collected into a 100 mm petri dish where it was examined under 6-10X magnification for small commensals and parasites. We distinguished Upogebia sexes from the first pleopods (present on mature females and absent on mature males), and from the female gonopore (on the distal, medial coxa of female pereopod 3) and the male gonopore (on the distal, medial corner of the coxa of male pereopod 5). Upogebia bearing both male and female gonopores were classified as hermaphrodites. We estimated size from carapace length (CL) that we measured to the nearest 0.5 mm from the distal tip of the rostrum to the posterior carapace edge. Processed specimens were refrozen or transferred into 70-95% ETOH for long-term preservation.

We used photographs (Figures S2 and S3) to verify juvenile specimens and specimens that were not collected. Our detailed review of San Francisco Bay *U. pugettensis* from 1878 to 2020 is included in Appendix 2.

### Results

The similar morphologies, sizes and colorations of *U. major* and *U. pugettensis* can confuse non-specialists, and initially, ourselves. Gyo Itani, Seto Marine Biological Laboratory, Kyoto University, Shirahama, Wakayama, Japan



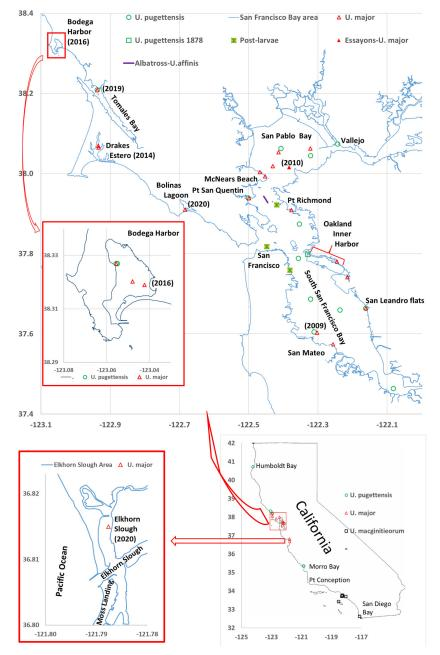
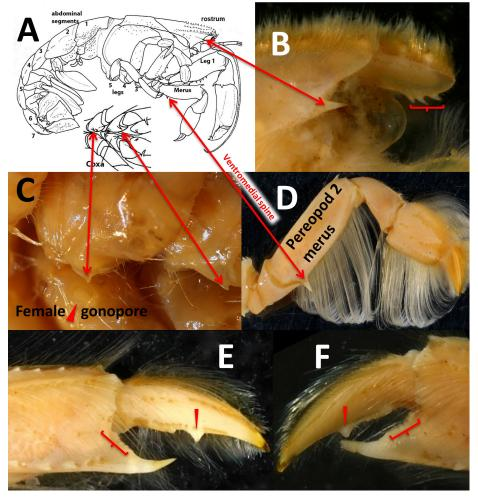


Figure 1. California records and reports of nearshore Upogebia (Humboldt Bay to San Diego Bay) including critical U. major discovery dates: Bodega Harbor, (upper left inset, 2016 and later records, open red triangles); main map, Tomales Bay (open red triangle, 2019 record), Drakes Estero (open red triangle, 2014 record), Bolinas Lagoon (open red triangle, 2020 record), San Francisco Bay (includes San Pablo Bay and South San Francisco Bay), Essayons (solid red triangle, 2010 record), and additional (open red triangles) records - approximately, NW to SW, Bodega Harbor, within San Francisco Bay, CDFW San Pablo Bay survey stations 110, 322 and 323, stations Bullhead Flat at China Camp, McNears Beach, Larkspur mudflat, central bay, San Quintin, Point Richmond, Oakland Inner Harbor, (south San Francisco Bay) San Leandro Bay, San Leandro flats, CDFW station 103 (2009 record), SW San Mateo Bridge and Elkhorn Slough (lower red inset map); U. pugettensis critical 1970s to 2020 records and reports (green open circles and square) - (lower right California map) Humboldt Bay, San Francisco Bay area and Morro Bay, (NW to SW San Francisco Bay area map), Bodega Harbor (plus upper left inset), Tomales Bay and San Francisco Bay, approximately north to south, (San Pablo Bay) Napa River entrance, San Pablo Shallow, San Pablo Deep, (central bay) San Quintin, subtidal 1878 Oakland Inner Harbor entrance (green open square), 1984-85 post-larvae from CDFW surveys and Protrero Power intake (green crosshatch and orange squares), (South San Francisco Bay) Bay Bridge, South Bay Deep, San Leandro flats, Coyote Point, Palo Alto and; U. macginitieorum (California map, black squares) survey records and recent reports (NW to SW) Cabrillo Marsh, Berth 78 and Domiguez Channel of Los Angeles Harbor and Chula Vista of San Diego Bay. (Details in Appendix S1 and Table S1).



**Figure 2.** *Upogebia affinis*: A. from Williams (1986): B. Lateral rostrum with post ocular spine (arrow) ventral rostral spines (bracket), C. Ventral-medial spines on percopod 3 and 2 coxae (arrows) and female gonopore (point), D. Prominent ventral-medial spine of percopod 2 merus, E. Tooth of medial male cheliped dactyl (point) and broad area of fine teeth of propodus thumb (bracket), F. Tooth of medial female cheliped dactyl (point) and broad area of fine teeth of propodus thumb (bracket). (HMSC Collections). Photomicrographs by R. Breitenstein.

confirmed our initial identification of the *Essayons* specimens as *U. major* from the chela, rostrum, merus and pereopod 2 and 3 merus morphologies described in Sakai's (2006) key to species, Kang et al. (2007) and Hong and Lee (2014). The three nearshore shallow water eastern Pacific *Upogebia* species that can be confirmed north of the California-Mexico border do not include *U. affinis*.

## Upogebia affinis (Say, 1818)

### (Figure 2)

*Systematics* – The exoskeleton of the abdomen, telson and left uropod are all that remain of the Say's type *U. affinis* (Williams 1993). Williams (1993) therefore re-described and illustrated *U. affinis* using a specimen "of size comparable to Say's type when originally described, from South Carolina near the Georgia state line". Williams (1993) separated *U. felderi*, Williams, 1993, from the Gulf of Mexico, and *U. paraffinis*, Williams, 1993, from Brazil from the originally conceived *U. affinis* by: 1) absence of a strong anteriorly projecting spine near to the dorsal margin of the rostrum in *U. affinis* that is present and, often prominent in *U. paraffinis*; 2) stronger spines on the chelipeds of *U. felderi* and *U. paraffinis* than in *U. affinis*; 3) strongly developed ventral spines on coxa 1 through 5 of *U. affinis* that are reduced in *U. felderi* and *U. paraffinis* and; 4) granules or short spines on the distal margin of *U. affinis* and *U. felderi* uropods that are absent on *U. paraffinis*. *Material examined* 

Material examined – Appendix 1.

*Description* – Rostrum bearing large post-ocular spine (Figure 2A, B) and 0–8 ventral spines (Figure 2B, bracket). Pereopod 2 merus with proximoventral spine, 1 subdistal dorsal spine (Figures 2D and S1B) and prominent ventral coxa spines (Figure 2A, C). Prominent spines on ventral coxae of pereopods 1–5. Male and female dactyl and thumb similar (Figure 2E, F). Fine teeth on proximal dorsal thumb of cheliped opposed by a narrow ridge of similarly fine teeth on ventral proximal dactyl (Figure 2E, F). Ventral medial tooth of the dactyl extending to medial side of the closed thumb.

*Remarks* – As expected, the four San Francisco Bay *U. affinis* of William's (1986) match William's (1993) conception of *U. affinis* and are distinguished from all northeastern Pacific *Upogebia* species by their ventral distal rostral spines, which are absent on all North Pacific *Upogebia*. The proximal medial ventral spine on the pereopod 2 merus of *U. affinis* are in common with *U. major* and the small teeth on the inner face of the *U. affinis* cheliped thumb (Figures 2E and S1A) could be misinterpreted by non-specialists as bare, and thus, confused with the unadorned inner face of the *U. major* cheliped thumb (Figure 3C, D). However, our examination of William's San Francisco Bay *U. affinis* specimens, collection notes and original collection data revealed that the record itself is in error.

Williams (1986) reported: "The specimens" (of *U. affinis*) "may represent an introduction" and further noted: "Carlton (1979)" . . . (the earliest review of introduced marine and estuarine invertebrates of the North American Pacific coast) . . . "did not list this species from San Francisco Bay and to my knowledge no other specimens have been taken from there." These specimens would thus have been remarkable as the only record of the species in the Pacific, as a possible new introduced species on the coast, and because they were from the subtidal benthos.

Williams' (1986) 4 San Francisco Bay *U. affinis* were from one sample: "USNM-213285, 2  $\Diamond$ , 2  $\bigcirc$ , middle section of San Francisco Bay, R. Tang. Red Rk., S 48D E Brothers L1. N 13 D E, Lft. Tang. Marine I. N 41 D W (triangulation bearings off P. San Quentin), 12.5 fm, CS5532, *Albatross* sta. 5824A, 18 December 1912, sledge trawl, gooey mud". That *Albatross* sample was 16 km northwest of the only previous subtidal record of *U. pugettensis* in San Francisco Bay, dredged from "3 to 4 fathoms" in Oakland Harbor (Lockington 1878) and 11 km southwest of the *Essayons* sample (Figure 1).



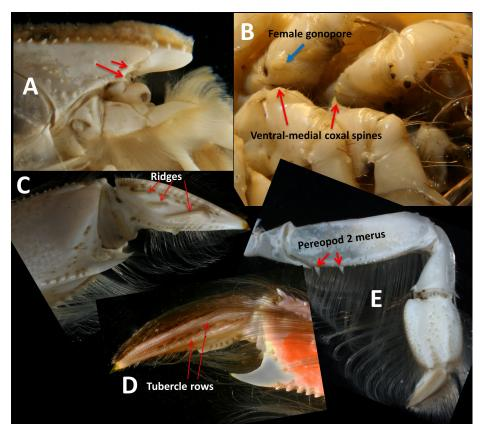
Other than a male *U. pugettensis* collected in June 1942 from offshore of Winchester Bay, Oregon (Williams 1986) and one specimen collected in July 1904 from Prince of Wales Island, Alaska (Appendix 1), we are unaware of subtidal northeast Pacific *Upogebia* records from outside of San Francisco Bay. Other than the 1912 *U. affinis*, subtidal *Upogebia* were not reported from San Francisco Bay between 1878 and the 1980s (Schemel et al. 1988, 1990).

Schmitt (1921) recognized only *U. pugettensis* in the East Pacific and emphasized (p. 10) that *U. pugettensis* was one of only 5 decapod species that were obtained entirely at shore (intertidal) stations from the *Albatross* survey. Schmitt (1921, p. 115) additionally noted that the "three", "shore" specimens of *Upogebia* "were taken in the course of the *Albatross* survey, one at Sausalito, February 8, and two at Tiburon, April 29, 1913", in a "150 foot seine" (p. 353). The validity of Williams' (1986) remarkable "four" *sui generis U. affinis* from *Albatross* survey trawl "5824A" require that they were misplaced or overlooked for 64 years despite extensive, meticulous, comprehensive original survey notes (USBF 1921; Schmitt 1921).

The 12/18/1912, Albatross "D" for dredging station "D. 5824A" sample was part of a modified 5 foot wide Tanner beam trawl "towed approximately 2 km between orange peel bucket dredge stations 5824A, 7 fathoms and 5824B, 12.5 fathoms" (USBF 1921, p. 64). The trawl center was approximately (37.9354; -122.4507) (Figure 1, purple line) (also from Plate 1, and p. 338 of Schmitt [1921]). Sediments in these samples ranged from "Soft, gray mud, slightly gritty, not very tenacious, at beginning and shelly, somewhat muddy sand, at end of haul." Schmitt's (1921, pp. 338 and 339) species list for sample 5824 (1 Crangon [as Crago] nigromaculata, 28 Neotrypaea gigas [as Callianassa longimana] and 1 Pinnixa franciscana), does not include Upogebia. The Smithsonian Oceanographic Data Set for NMNH Invertebrate Collections 5824A coordinates (Smithsonian Institution 2019), place this trawl section "[37°46'37"N; 122°26'21"W]" or (37.77694; -122.43912), on the 1300 block of Fulton St., in San Francisco (not at Station 5824). Decapod crustaceans were recovered from 285 (116 dredging and 152 hydrographic) stations of the Albatross survey within San Francisco Bay (Schmitt 1921). The as yet undetermined origins of Williams' (1986) U. affinis specimens do not include San Francisco Bay. The absence of "Upogebia" (that would have been the U. affinis specimens) from the original collection notes (USBF 1921; Schmitt 1921), the recovery of 4 mature U. affinis from only 1 of 285 benthic samples in the Albatross survey in which crustaceans were recovered (Schmitt 1921) and the lack of additional U. affinis records from San Francisco Bay or outside of the west Atlantic in the following 7 decades preceding Williams' (1986) report, place the source location of these U. affinis specimens in extreme, highly significant, doubt.

*Distribution – Upogebia affinis* are confirmed only from the east coast of North America, the Western Atlantic, from Massachusetts to southern Texas.





**Figure 3.** *Upogebia major:* A. Post ocular spines (arrows) and smooth ventral rostrum, B. Ventral percopods 3 and 4 with coxa spines (red arrows) and percopod 3 female gonopore (blue arrow), C. Male medial dactyl showing oblique ridges, D. Female medial dactyl with two rows of tubercles (arrows), E. Percopod 2 merus with two ventral-medial spines (arrows). (Male UCM 48825, Female UCM 48959). Photomicrographs by R. Breitenstein.

There are no confirmed records of *U. affinis* from San Francisco Bay, California or the Pacific Ocean. No subtidal *Upogebia* species were collected in the 1912–1913 *Albatross* survey of San Francisco Bay.

#### Upogebia major (de Haan, 1841)

(Figure 3)

### Material examined – Appendix 1.

*Description* – Rostrum smoothly rounded ventrally and lacking ventral teeth. One or two ocular spines (Figure 3A, red arrows). Thumb of male and female chela propodus length 1/3 of dactyl length and lacking teeth or tubercles on inner and outer distal surfaces (Figure 3C, D). Cheliped dactyls strongly dimorphic between sexes. Male cheliped dactyl medial surfaces bearing three prominent oblique ridges and a small lateral tooth (Figure 3C). Female dactyl with two longitudinal rows of tubercles (Figure 3D). Pereopod 2 merus with one proximal ventral spine and two large proximal medio-ventral spines (Figure 3E). Weak spines on ventral coxae of pereopods 1–3 (Figure 3B). *Upogebia major* are similar in general morphology and color to *U. pugettensis* but mature *U. major* are readily distinguished in the field by the smooth, unadorned the cheliped thumb inner face (Figure 3C, D).



*Systematics* – Summarized in Sakai's (2006) key to species, illustrations in Kang et al. (2007) and photographs in Hong and Lee (2014).

*Asian Distribution* – Liaoning, Bohai Sea and Shandong, Yellow Sea, China (Sakai 2006; Hong et al. 2015), Vostok Bay, Russia (Golubinskaya et al. 2016) and Seto Inland Sea northern Hokkaido, Japan (Sato et al. 2013).

*North American Distribution* – Bodega Harbor, Drakes Estero, Tomales Bay, Bolinas Lagoon, San Francisco Bay, and Elkhorn Slough, California. Not found in 2/10/2020 to 2/16/2020 searches of San Diego Bay, Mission Bay, Newport Bay, Los Angeles Harbor or Morrow Bay (Figure 1, Appendix 1, Table S1). Not found among extensive annual collections of *U. pugettensis* from Oregon or Washington over the last decade (Smith et al. 2008; Dumbauld et al. 2011; Chapman et al. 2012; Chapman and Carter 2014; Asson et al. 2017; Breitenstein et al. 2017; Li et al. 2020). The 200 km (Elkhorn Slough to Bodega Harbor) range of *U. major* (Figure 1) includes all major estuaries adjacent to San Francisco Bay, where it is most likely to have first established.

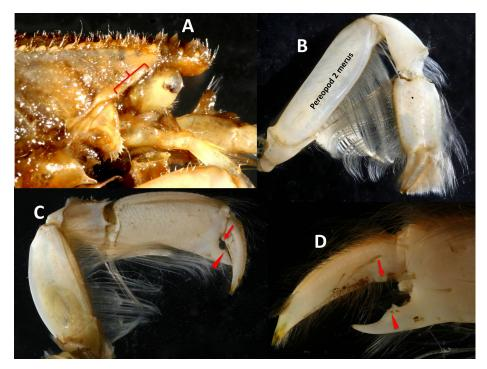
*Remarks* – Agonistic behaviors of in-hand specimens or among multiple *U. major* held in the same containers are minor. The prevalence of solitary or multiple tube occupancy is unclear. The roughly 2:1 *U. major* F:M sex ratio (herein) is consistent with hermaphroditism.

North American *U. major* are a possible "Category 4" introduced species "misidentified initially as a known native species" (Carlton 2009). Prereproductive *U. major*, that are most accessible to conventional quantitative sampling devices, are readily confused with *U. pugettensis*. Mature *U. major*, which are more readily identified, can burrow to 2 m depths (Kinoshita 2002) that are beyond the reach of conventional sampling devices. The dredged *Essayons* sediments have seldom been examined by biologists. *Upogebia major* could thus readily have escaped notice, even in dredge spoils, for multiple years previous to McGowan's discovery and at least one *Upogebia* species was abundant in San Francisco Bay in the early to mid-1980s.

*Upogebia* post-larvae that we could not identify to species were collected from CDFW San Francisco Bay Study station 213, 2/9/1984 and 3/9/1984 and station 216, 4/4/1984 (Hieb, Bay-Delta surveys, Figure 1 and Table S1). The long cheliped dactyl of 3 of these formalin preserved post-larval specimens resemble *U. major* (Konishi 1989) but cannot be distinguished from Hart's (1937) illustrated *U. pugettensis* post-larvae without fresh material.

Associated species – Three of the commensal clams, *Neaeromya rugifera* (Carpenter, 1864) and two solitary juvenile *O. griffenis* (0.9 and 1.4 mm in length), were recovered from 18 *U. major* collected between 5/5/2018 and 5/6/2018 from Bodega Harbor in an approximately 50 m diameter area of the approximately 1 km<sup>2</sup> overall intertidal survey area. Both *U. pugettensis* recovered in that survey were from the same 50 m diameter area as the





**Figure 4.** *Upogebia macginitieorum:* A. Smooth ventral rostrum and lateral rostrum without post ocular spines (bracket), B. Pereopod 2 merus without spines. C. Male medial dactyl with small blunt proximal tooth (arrow) and broad tooth on propodus thumb (point), D. Female medial dactyl with small blunt medial tooth (arrow) and broad tooth on propodus thumb (point). (HMSC Collections, Catalina Island). Photomicrographs by R. Breitenstein.

*U. major* (Appendix 1). The approximately 100 m diameter area of Tomales Bay where 40 *U. major* were recovered in 2/23/2020 included all 17 *U. pugettensis* collected in that survey of an approximately 2 km<sup>2</sup> area (Appendix 1).

#### Upogebia macginitieorum Williams, 1986

(Figure 4)

Material examined and records – Appendix 1.

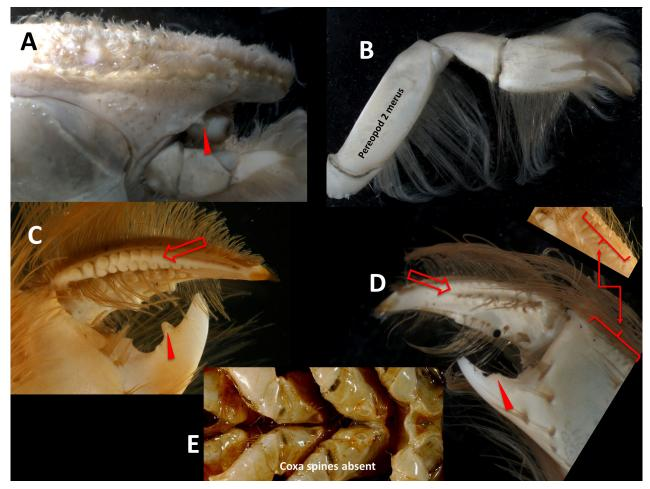
*Description* – Rostrum smoothly rounded ventrally, lacking ventral teeth. Postocular spine absent (Figure 4A). Pereopod 2 merus lacking proximal-ventral spine (Figure 4B). Ventral spines on coxae absent. Male chelipeds (Figure 4C) more robust than female chelipeds (Figure 4D), similar overall, with minor row of tubercles extending the length of the medial dactyl face. Powerful tooth (red points) at the base of the dactyl. Dactyl closing over a broad tooth on the thumb that is separated proximally from the main propodus by deep sinus (Figure 4B, F). Dorsal anterior propodus without teeth or spines (Figure 4A).

Systematics – Summarized in Williams (1986).

*Distribution* – Santa Catalina Island, Los Angeles Harbor, Anaheim Bay, California to Tortugas Bay, Baja California Sur, Mexico (Williams 1986; Campos and Campos 1989; Campos et al. 2009).

*Remarks* – The vertical distribution of *U. macginitieorum* extends from low intertidal mudflats to high intertidal *Salicornia* marshes (Campos et al.





**Figure 5.** *Upogebia pugettensis:* A. Smooth verntral rostrum and lateral rostrum with post ocular spine (point), B. Pereopod 2 merus lacking spines, C. Male medial dactyl with rows of tubercles (arrow) and large tooth on propodus thumb (point), D. Female medial dactyl with rows of tubercles (arrow) and large tooth on propodus thumb broken off (point), E. Ventral pereopods 2–4 lacking coxa spines. (HMSC collections from Yaquina Bay). Photomicrographs by R. Breitenstein.

2009; J. Chapman *personal observations*), cord grass stands adjacent to marsh channels (R. Appy *personal observations*) and clay banks (Campos et al. 2009). *Orthione griffenis* recovered from San Diego Bay and Los Angeles Harbor populations. *U. macginitieorum* not found in 2/15/2020 searches of lower and upper Newport Bay, California. *Upogebia macginitieorum* female to male ratio (herein) roughly 2:1, consistent with hermaphroditism. Agonistic behaviors minor and burrow cohabitation occurs.

## Upogebia pugettensis (Dana, 1852)

## (Figure 5)

## Material examined and records – Appendix 1.

*Description* – Small ocular spine (Figure 5A). Pereopod 2 merus without spines (Figure 5B). Chela more robust in males (Figure 5C) than females (Figure 5D) but similar overall, with strong tooth on dorsal medial thumb (Figure 5C, red point) and smaller tooth (Figure 5D, red point) on medial ventral dactyl that does not meet with the closed dactyl (Figure 5C, D). Ventral coxae of pereopods 2 and 3 lacking spines (Figure 5E).



Systematics – Summarized in Williams (1986).

*Distribution* – Previously, Prince William Sound, Alaska to Morro Bay, California (Williams 1986). All known populations between Ketchikan, Alaska and Elkhorn Slough, California are of uncertain status, collapsed or extinct.

*Remarks* – Review of *U. pugettensis* in San Francisco Bay from the 19<sup>th</sup> century to 2020 and our 2020 field survey (Appendix 2) resulted in 6 major findings:

- Orthione griffenis infestations (and probable effective castration) among U. pugettensis co-occurring with U. major (Bodega Harbor and Tomales Bay) (Appendices 1 and 2) were 9.8 times more frequent than among U. major.
- 2) *Upogebia pugettensis* abundances varied dramatically over the species range in the last century preceding and following the introduction of *O. griffenis* in the 1980s (see also Dumbauld et al. 2011; Chapman et al. 2012; Chapman and Carter 2014).
- 3) Nearly all subtidal records of *U. pugettensis* are from San Francisco Bay.
- 4) Subtidal U. pugettensis were common or abundant in San Francisco Bay before the 1900s, absent in 1912–1913, common or abundant by the late 1980s and effectively replaced or displaced by U. major before 2008.
- 5) Intertidal *U. pugettensis* in San Francisco Bay were abundant before the 1900s, at least present in 1913, at least common through the mid to late 1980s and vanishingly rare after 2006.
- 6) *Upogebia pugettensis* are ecologically extinct and possibly entirely extinct in San Francisco Bay (Chapman et al. 2012; Appendices 1 and 2).

The 1:1 *U. pugettensis* sex ratio (Asson et al. 2017, herein) is consistent with gonochorism, which may require greater densities for reproduction and establishing new populations than are required for the possibly hermaphroditic *U. major*. Extreme agonistic behaviors among mature *U. pugettensis* require separation to limit dismembering (*personal observations*). The greater aggression of *U. pugettensis* and their maintenance of solitary burrows are consistent with high territory value and territoriality. All known intertidal *U. major* populations in all estuaries of the San Francisco Bay area occur where *U. pugettensis* previously occurred.

### Shallow water Upogebia from San Diego Bay, California to Alaska

Exclusion of *U. affinis* from popular guides to East Pacific decapods (i.e., Kuris et al. 2007; Jensen 2014) was logical but, without explanation of the omission, left *U. macginitieorum* and *U. pugettensis* as the default *Upogebia* species north of Mexico. We include *U. affinis* in our key to prevent its confusion with *U. major* by non-specialists, including us initially. *Upogebia major* is distinguished from both confirmed nearshore East Pacific *Upogebia* 



species occurring north of Mexico (*U. pugettensis* and *U. macginitieorum*) by the combination of smooth, toothless inner face of the cheliped thumb and the proximal medial ventral pereopod 2 merus spine.

- 1. Pereopod 2 merus with proximal medial-ventral spine (Figures 2A, D, 3E) and ventral spines on coxae of pereopods 2 and 3 (Figures 2A, C, 3B)......2

- Rostrum ventrally smooth (Figure 3A), propodus thumb of both sexes smoothly pointed, without teeth (Figure 3C, D, red points), medial male dactyl flattened, with three oblique ridges (Figure 3C, arrows), female medial dactyl with two fine longitudinal tubercle rows (Figure 3D, arrows)......U. major
- Prominent postocular spine (Figure 5A), prominent tooth on propodus thumb (Figure 5C, D, arrows), dorsal propodus finely toothed (Figure 5D).
  *U. pugettensis*

Northeastern Pacific *Upogebia* species occurring south of California that lack a proximal spine on the pereopod 2 merus: *U. burkenroadi* Williams, 1986, *U. lepta* Williams, 1986, *U. maccraryae* Williams, 1986, *U. onychion* Williams, 1986, *U. tenuipollex* Williams, 1986, and *U. veleronis* Williams, 1986. Northeastern Pacific *Upogebia* occurring south of California that bear a proximal spine on the pereopod 2 merus: *U. acanthops* Williams, 1986, *U. aestuari* Williams, 1993, *U. dawsoni* Williams, 1986, *U. galapagensis* Williams, 1986, *U. jonesi* Williams, 1986, *U. longipollex* Streets, 1871 and *U. schmitti* Williams, 1986.

## Discussion

The combined *O. griffenis* and *U. major* invasion threat is greater than their independent sums and places them among the most consequential marine invasions that have occurred in the East Pacific. *Orthione griffenis* effectively place its coevolved host, *U. major*, at competitive advantage over every native *Upogebia* species where they both invade. *Upogebia pugettensis* within the *U. major* range occur at lower densities than *U. major* and carry approximately 10 fold or greater *O. griffenis* infestation intensities. As an alternative host, *U. major* assures persistence of *O. griffenis* even where native *Upogebia* extinctions occur. *Upogebia major*, occurring in subtidal and intertidal habits (Figure 1, Appendix 2) overlap the almost exclusively intertidal *U. pugettensis* and thus are adapted to all known *U. pugettensis* habitats within its present range. *Orthione griffenis* and *U. major* reveal, once again, the long-term values of controlling invasion vectors (vector management, Williams et al. 2013; Ruiz et al. 2015) and of limiting ongoing invasion impacts (Pyšek et al. 2020).

Vector management can most effectively prevent introductions "by managing the many vectors that deliver them, rather than by focusing efforts on the management of individual species or even individual vectors" (Williams et al. 2013). Vector management requires species by species knowledge to identify likely vectors and information on prevention effectiveness. The second defense requires information on invasion risks and possible responses based on estimated present and future ranges, impacts and mechanisms controlling invasions underway.

## Vector effectiveness assessed from invasion timing

*Upogebia major* and *O. griffenis* could have established in San Francisco Bay together from unsanctioned live seafood releases (Cohen and Carlton 1997; Chapman et al. 2003) or independently as larvae and pre-settlement decapodids, respectively, that arrived in ballast water traffic. Chapman et al. (2012) were unaware of *U. major* in North America when they reported the *O. griffenis* invasion. They inferred that *O. griffenis* directly caused the collapse of San Francisco Bay *U. pugettensis* that were abundant up to the late 1980s (Schemel et al. 1988, 1990). Information on whether *U. major* can re-burrow and the coincidence of *O. griffenis* and *U. major* invasion dates will be critical for determining the timing of these invasions and their likely seafood or ballast water introduction vectors.

Upogebia major infested with O. griffenis could have been introduced to San Francisco Bay together as live seafood or bait. The Chinese mitten crab, Eriocheir sinensis Edwards, 1853, and the green crab, Carcinus maenas (Linnaeus, 1758), were introduced initially into San Francisco Bay as unsanctioned releases of, respectively, seafood (Cohen et al. 1995) and bait (Cohen and Carlton 1997). Upogebia major are a popular Asian seafood (Hooper 2006; Inoue et al. 2002; Inoue et al. 2008). Upogebia pugettensis were a popular bait species (Chapman and Carter 2014) and live seafood species are commonly purchased in North America for consumption but released later as bait (Chapman and Miller 1999; Chapman et al. 2003). The probabilities of both seafood or bait vectors depend on whether U. major are competent to reburrow. Upogebia cannot survive outside of their burrows where they are vulnerable to predation by fish (Dumbauld et al. 2008) and birds (Figure S2C; Stenzel et al. 1976). Released mature Upogebia can thus survive only by quickly re-burrowing. Burrowing competence of U. major however, is unknown. Reproductive size U. pugettensis cannot reburrow (Thompson 1972; Jackson et al. 2011; personal observations) while other Upogebia species can (Pascal et al. 2019).



A likely alternative transoceanic vector of U. major and O. griffenis would be as larvae entrained in transoceanic ballast water traffic. U. major and O. griffenis larvae would not likely be transported in the same seasons or years. Upogebia major produce larvae, in late winter that settle by late spring (Konishi 1989). Orthione griffenis produce larvae through summer that settle in fall (J. Chapman personal observation). The first in-hand O. griffenis place them in North America by the early to mid 1980s (Chapman et al. 2012). The first in-hand U. major was a reproductive size, 30.5 mm CL, (2-5 year old) male from CDFW station 103 in South San Francisco Bay, collected in December 2009 (Figure 1, Table S1, Appendix 1) (that was initially misidentified as U. pugettensis). The next earliest in-hand U. major were the two 6/10/2010 (23.4 mm CL and 33.5 mm CL) no less than 2 year old reproductive size Essayons males. Depending on their ages, these early specimens place U. major in San Francisco Bay between 2004 and 2007, with widespread populations no later than 2008. A conservative "earliest in-hand estimate" of U. major presence from these specimens, based on their minimum likely 2+ year ages is at least by 2006. Upogebia major would thus have been overlooked for around 20 years if O. griffenis was a seafood or bait introduction among infested U. major. A 20 year discovery gap for these two invasion thus, would be remarkable if they came with seafood or bait but not if they came as larvae in ballast water. A later introduction of U. major via ballast water traffic however, would have occurred after ballast water restrictions were in place.

Ballast water treatment and seafood vector management efforts were minor before the 1990s. Greater ballast water or seafood management efforts may thus be warranted only if U. major established in the East Pacific in the early to mid-1980s with O. griffenis before management efforts were in place (Chapman et al. 2012). The State of California, effective Jan 2000, mandated the exchange of ballast water from ships traveling outside the US Exclusive Economic Zone and entering California ports to stem future biological invasions (Scianni et al. 2019). The California Marine Invasive Species Act of 2003 extended the Ballast Water Management Act of 1999 to prevent the discharge of nonindigenous species into the waters of the state (CDFW 2008, 2011; Scianni et al. 2019). San Francisco Bay nevertheless, received nearly 3 million m<sup>3</sup> of "treated" (exchanged in open ocean) and untreated ballast water from foreign countries between January 2000 and June 2002 (Choi et al. 2005). Surveys of commensal clams could narrow the 20-year knowledge gaps between when the U. major invasion began (in the 1980s or after 2004) and whether U. major are likely to have arrived when vector management efforts were in place.

Marine mollusk shell deposits can indicate mollusk population dynamics over time (i.e., Schopf 1978). The native clam, *Cryptomya californica* (Conrad, 1837) is commensal with *U. major* and *U. pugettensis*. Deposits of



*C. californica* in the overlapping *U. major* and *U. pugettensis* distributions (Figure 1) may indicate the abundances of these two shrimps through time, even where they were not collected. Analyses of *C. californica* shell remains could thus address the decades wide information gaps between when *O. griffenis* invaded and decimated *U. pugettensis* populations and when *U. major* established and became abundant. *Cryptomya californica* are abundant in the burrows of all mature native and introduced *Upogebia* species in California and north and are readily collected in conventional sampling devices. The distributions and size structures of live and deposited *C. californica* valves collected in past or new surveys can reveal the sizes, ages and distributions of their extinct or recently arriving shrimp hosts.

*Cryptomya californica*, for example, were absent from stations D41A–C "San Pablo Bay, near the mouth of Petaluma River-Center" (38.053, –122.4138) between 1996 and 2006 and present in all following years (IEP 2019) (Figure S4). *Upogebia major* were not collected from San Pablo Bay until June 2010. A year or more would have been required after *Upogebia* arrived for *C. californica* to settle and grow to large enough sizes to be collected and identified in the IEP survey. *Upogebia* therefore established at the IEP D41A-C station a year or more before *C. californica* could appear. The appearance of *C. californica* in 2007 is roughly consistent with the 2006 estimate from our 2009 in-hand *U. major* from South San Francisco Bay (Figure 1). The presence of *C. californica* also, again, place *U. major* as widely established and abundant in San Francisco Bay no later than 2007 or 2008 but no earlier than 2006.

The absence of *C. californica* at stations D41A–C between 1996 and 2006 (Figure S4) also place the decline or extinction of *U. pugettensis* in San Francisco Bay previous to 1996, when *O. griffenis* are likely to have been present for at least a decade, and before the first "in-hand evidence" of *U. major* in the bay at around 2006. Aging live and deposited *C. californica* shells at this and other San Francisco Bay area stations would provide another method for the invasion sequence analyses.

### Assessing risk

Estimates of present and future impacts and knowledge of how these impacts occur or could be mitigated are needed for a second defense against established and expanding invasions. The impacts of this double invasion appear to be severe. All of our records of *U. major* in Drakes Estero, Bolinas Lagoon, San Francisco Bay and Elkhorn Slough mudflats are from where *U. pugettensis* were abundant but also no longer occur. *Orthione griffenis* infest a broad diversity of, and possibly all, *Upogebia* and *Austinogebia* species within its Asian range (Itani 2004; Chapman et al. 2012; Hong et al. 2015). *Orthione griffenis* have infested all *U. pugettensis* populations and most *U. macginitieorum* populations examined over its



3,000 km Alaska to Punta Banda, Baja California Sur, Mexico range (Campos et al. 2009; Chapman et al. 2012 and herein). The less vulnerable *U. major* are a refuge for *O. griffenis*, that assures its persistence even where extinctions of native *Upogebia* species occur. Conservation, a second level defense, will benefit from information on whether or when *Upogebia* populations within the present *O. griffenis* range will not be invaded by *U. major*.

The present 200 km range north and south of San Francisco Bay place the initial North American origins of U. major within San Francisco Bay. San Francisco Bay is surrounded by the greatest human populations in the region and is the only international shipping port among the presently invaded estuaries (Figure 1). Estuaries outside of San Francisco Bay receive little or no ballast water traffic and are likely to have been invaded by pelagic U. major larvae that dispersed from San Francisco Bay via coastal currents. The geography and order of U. major collection records indicate they are spreading away from San Francisco Bay (Figure 1). We did not find Upogebia in searches of the extreme north end of Tomales Bay or in Bolinas Lagoon in 2008 (Chapman et al. 2012) or in three searches of Elkhorn Slough between 2008 and 2014. We found U. pugettensis in Tomales Bay at a new, location in 9/16/2019 and 2/23/2020, that we did not search in 2008 and have not reexamined the 2008 Tomales Bay search location. Excluding Tomales Bay and Bolinas Lagoon, the sequence of U. major discoveries away from San Francisco Bay since ~ 2009 is therefore: Drakes Estero, 2014, Bodega Harbor, 2016 and Elkhorn Slough, 2020 (Figure 1). The increasing abundances of U. major in Bodega Harbor and the expanding collection records since 2016 indicate a building and expanding invasion.

The present 3,000 km East Pacific (Ensenada, Baja California Norte, Mexico) (Chapman et al. 2012) to Ketchikan, Alaska (herein) range of *O. griffenis* is likely to have established via larval dispersal in coastal currents. The 2,000 km Morro Bay, California to Haida Gwaii, British Columbia (BC) range of the invading green crab, *Carcinus maenas*, is also likely to have established by larval dispersal in coastal currents. These two invasions may thus be harbingers of an expanding *U. major* invasion by larval dispersal and consequent collapses of *U. pugettensis* based ecosystems as the invasion progresses.

Climate diversity within the Asian range of *U. major* and *O. griffenis* (southern Japan and central China to Vladivostok, Russia) (Sakai 2006; Sato et al. 2013; Hong et al. 2015; Golubinskaya et al. 2016) exceeds the Morro Bay to Prince William Sound climate range (McGowan et al. 1998; Chapman 2000) of *U. pugettensis*. *Orthione griffenis* have been in southern California for more than a decade (Chapman et al. 2012) and were established on Calvert Island, BC by 2017 (Whalen et al. 2020) and Ketchikan, Alaska by 2018 (herein). The *C. maenas* reproductive season and life history (Yamada et al. 2017) are similar to those of *Upogebia* 



species (Dumbauld et al. 1996). *Carcinus maenas* was initially introduced to San Francisco Bay in the 1980s (Cohen et al. 1995), reached Morro Bay before 2010 (Hall 2010), the Salish Sea by 2016 (Yamada et al. 2017) and the Haida Gwaii Islands by 2020 (Strait of Georgia Data Center 2020). Without intervention, the range of *U. major* could equal those of *O. griffenis* and *C. maenas* within the next 30 years.

## Ecosystem shifts

Vectors were necessary but were unlikely to have been the only mechanisms that determined the U. major and O. griffenis invasions. Both species arrived decades or a century after their likely and unregulated ballast traffic and/or the seafood trade dispersal vectors were in place. Both invasions are consistent with increasing vulnerabilities of northeastern Pacific nearshore ecosystems since the 19th century. Orthione griffenis are most likely to have established initially in an international port, such as San Francisco Bay or in the Salish Sea, years before its 1988 discovery in Willapa Bay, Washington. Willapa Bay receives little or no international ballast water traffic (Chapman et al. 2012). Orthione griffenis prevalence increased exponentially in Willapa Bay after 1997 (Dumbauld et al. 2011), a decade long invasion lag (Crooks 2005) after they were present. The 1998 and later population explosion of O. griffenis in Willapa Bay coincided with northeast Pacific ocean warming events after 1998 (Cloern et al. 2007; Cloern and Jassby 2012). The European green crab, Carcinus maenas, similarly established in Oregon and Washington estuaries by 1997 (Behrens-Yamada et al. 2005) and thrived in inlets of the west coast of British Columbia since 1998 (Yamada et al. 2017). The major but irregular expansions of C. maenas coincided with ocean warming events (1998, 2005–2006, 2010, 2014–2017) (Behrens-Yamada et al. 2005; Yamada et al. 2017; Schooler et al. 2020) and their expansions are consistent with 20<sup>th</sup> and 21<sup>st</sup> century disturbances in San Francisco Bay and northeastern Pacific estuaries.

Subtidal *U. pugettensis* were vanishingly rare or absent in San Francisco Bay at the time of the 1912–13 *Albatross* survey (Schmitt 1921, Appendix 2), abundant or common before 1878 (Lockington 1878) and abundant or common again by the 1970s (herein). The low abundance or absence of subtidal *U. pugettensis* in 1912 coincided with massive alterations of the San Francisco Bay sediments due to hydraulic gold mining of the previous century in the Sierra Nevada that was outlawed in California in 1884 because the derived sediments were blocking navigation channels of the Sacramento-San Joaquin Rivers (Hedgepeth 1979). The greatest quantities of the eroding mine tailings migrating through San Francisco Bay in the early 1900s coincided with the *Albatross* survey (Hedgepeth 1979). Sediment disturbances of the early 1900s were thus likely to have affected sediment dependent benthic species.



Inverse, sediment dependent interactions of burrowing shrimp and commercially valuable bivalves are well documented (Dumbauld et al. 1996; Pillay et al. 2007; Takeuchi et al. 2013, 2015; Hong et al. 2015). The 1912–13 *Albatross* survey was initiated in response to declining intertidal bivalves (oysters) (Sumner et al. 1914; Nichols 1973) that are widely attributed to manifold human mediated alterations of the San Francisco Bay estuary (Nichols 1973; Cloern and Jassby 2012). Although direct connections between sediment disturbances and declines of oysters and subtidal burrowing shrimp in San Francisco Bay in the early 20<sup>th</sup> century were not resolved, later 20<sup>th</sup> century sediment disturbances are nevertheless associated with burrowing shrimp abundances and oyster declines.

Pesticide applications to Oregon and Washington estuary mudflats began in the 1950s to manage increased populations of *Neotrypaea californiensis* and *U. pugettensis* that were incidentally burying beds of the introduced oyster, *Crassostrea gigas* (Thunberg, 1795) (Dumbauld et al. 1996, 2008). The affected oyster beds had been successfully cultured for the previous 100 years (Dumbauld et al. 1996, 2008) on tide flats where oysters had not previously occurred. Those introduced oysters are likely to have altered sediment surface waterflow underlying sediment geochemistry and sediment microflora. Thus, presently unexplained, *U. major* and *O. griffenis* invasions followed anthropogenically influenced alterations of animal/sediment relationships. Resolution of the specific mechanisms for these interactions would be useful for oyster aquaculture production and for burrowing shrimp management and conservation.

Declines of bivalve biomass and record increases of crangonid shrimp, juvenile Dungeness crab and English sole abundances in San Francisco Bay coincided with abrupt inter-annual and decadal changes in phytoplankton abundances and coastal ocean warming after 1998 (Cloern et al. 2007; Cloern and Jassby 2012) and with the O. griffenis explosion in Willapa Bay (Dumbauld et al. 2011). In contrast to the declining native marine decapod species, the introduced catadromous mitten crab, Eriocheir sinensis, (Cohen and Carlton 1989) reached peak abundances in San Francisco Bay in 1998 and declined to near or absolute extinction by 2010 as native decapod populations recovered (Hieb 2011). Except possibly for U. pugettensis (infested by O. griffenis since the late 1980s), subtidal decapod species that have ocean or estuarine dependent larvae, increased in San Francisco Bay after 1998 while free living bivalves declined (i.e. Figure S4). Over the same period, E. sinensis, the only freshwater decapod in San Francisco Bay with estuary dependent larvae, declined. Widespread anthropogenically driven climate and ecosystem shifts that altered U. pugettensis population dynamics and the vulnerability of East Pacific estuaries to invasions have thus been ongoing since at least since the early 20<sup>th</sup> century.

The attraction of *Upogebia* juveniles to adult populations (Dumbauld et al. 2011; Candisani et al. 2001) and the sharply defined borders of *U. pugettensis* 



beds in otherwise seemingly homogenous mudflats (J. Chapman *personal observations*) indicate that *Upogebia* are closely dependent on particular sediment compositions and associated microbial communities (Li et al. 2020). Although occasionally found within rocky beaches, all *Austinogebia* and *Upogebia* species live in permanent mud lined burrows (Kinoshita 2002; Sakai 2006) constructed of fine sediments cemented together with polysaccharide compounds produced in a hind gut gland, which is the largest organ in the *Upogebia* body (Thompson 1972). The burrow lining appears to be a critical food source for *Upogebia* (Kinoshita et al. 2008; Pascal et al. 2019; Li et al. 2020).

The restriction of *U. pugettensis* within the present range of *U. major* to mudflats where they are surrounded by *U. major* (Bodega Harbor, Tomales Bay and San Francisco Bay) is consistent with overlapping sediment preferences and with high potentials for interspecific competition. Animal-sediment relationships in general and the burrowing shrimp-sediment interactions in particular, are thus increasingly in need of resolution for managing and conserving Northeastern Pacific estuary ecosystems.

Changes that exacerbate *O. griffenis* interactions with *U. pugettensis* benefit *U. major* where they co-occur. Additions of species are themselves alterations of the ecosystems they invade. The magnitudes of ecosystem change with species additions can be difficult to measure but default assumptions of the absence of change are false. The effects of *U. major* in northeast Pacific ecosystems are unlikely to be the same as those created by native *Upogebia* species that they displace or replace. The doubled down *U. major* and *O. griffenis* invasion thus contributes to expanding alterations of northeast Pacific estuary ecosystems (i.e., McGowan et al. 1998; Cloern and Jassby 2012) by presently unmeasured magnitudes and they may facilitate new invasions (i.e., Eriksson and Hillebrand 2019; Blowes et al. 2019; Pyšek et al. 2020). *Upogebia major* and *O. griffenis* are also, respectively, the first confirmed introduced gebiid crustacean and first confirmed bopyrid isopod in the world, but are unlikely to be the only burrowing shrimp or bopyrid isopod introductions that have occurred.

### Conservation

Intervention is possible and warranted to conserve *U. pugettensis* and its ecosystems from ecological and absolute extinction. The genetic diversity among the remaining *U. pugettensis* populations over their North American range could reveal their connectivity, their evolutionarily significant units (ESUs), their populations at greatest risk, and potentially differential resistance to *O. griffenis*. Genetic information on North American *U. major* and *O. griffenis* populations could also indicate their initial North American population sizes and whether they are derived from single or multiple Asian populations. Environmental and bulk DNA samples of whole-communities, coupled with suitably designed primers and DNA metabarcode sequencing



(Thomsen and Willerslev 2015; Whalen et al. 2020) could serve to detect remaining or newly invading adult and larval *Upogebia* species and *O. griffenis* among estuaries and fjords. These data could be derived from new surveys and from existing DNA analyses and samples produced in ongoing surveys such as the Marine Invasive Species Program and the California Marine Habitats and Estuaries Program (Scianni et al. 2019).

### Acknowledgements

We thank Amy Breyer Chapman, Clara Jean Chapman and Phyllis Faber for guidance and logistical support and many delightful field trips with us in our searches for U. pugettensis and U. major in the San Francisco Bay area. We thank Katie Chapman for financial and logistical assistance during visits to the Smithsonian Institution; Zea Walton, formerly with the Moss Landing Marine Laboratories, for assistance in locating and interpreting CDFW (then CDFG) voucher specimens and survey data. We thank Jody Martin, Regina Wetzer, Kathy Omura, Leslie Harris and Adam Wall of the Natural History Museum of Los Angeles for access and facilities to examine Upogebia in their collections on several visits and Leslie Harris, in particular for her unending, patient hospitality. We are grateful to Karen Reed, Smithsonian Institution, Invertebrate Zoology, Museum Support Center for logistics support and guidance. We thank Scott Santagata, Department of Biology, Long Island University, Greenvale, NY (LIU) for collecting and sending U. affinis specimens. Our thanks also to two anonymous fishermen for the first specimens of U. major from Bodega Harbor. James Ray, California Department of Fish and Wildlife, Eureka, California, assisted with our search of Humboldt Bay. Ryan Young, Garrett Giannetta, Tricia Bippus, Zair Burris and April Hennessey, California Department of Fish and Wildlife, Bay Delta Region, Stockton, CA, helped us search for and examine Upogebia in their early benthic and zooplankton samples and provided excellent photos. Sharon Shiba, California Department of Fish and Wildlife also searched our specimens in their collections for us. Drs. Yvonne McHugh and Anthony Brake provided photographs and notes on bird predation on the San Point U. major. Brett Dumbauld, USDA, Hatfield Marine Science Center, contributed U. pugettensis from Willapa Bay and has generously assisted this this project over the years. Bridget Chalifour and Maddy Horan, University of Colorado, assisted with 2019 sample collections from Yaquina Bay. Gyo Itani, Seto Marine Biological Laboratory, Kyoto University, Shirahama, Wakayama, Japan confirmed our U. major identifications. Aaron Baldwin, Division of Commercial Fisheries, Douglas, Alaska guided us to Alaskan information sources. We thank Patrick J. Clinton, (then at AFGE, US EPA (ORD/NHEERL/WED/PCEB), and Natalia L. Demchenko, Zhirmunsky National Scientific Center of Marine Biology FEB RAS, Vladivostok, Russia assisted with our digital maps. Sam E. Mattsen (Marine Research Centre, Swan's Island, Maine) assisted with our May 2018 survey of Bodega Harbor. We are grateful to Mary Markland, Judy Mullen and Rachel Davis, Guin Library, Oregon State University in finding difficult references. We are grateful also to Evan Goh, Bamfield Marine Science Centre, Matt Whalen, Hakai Marine Lab, and Meghan Doran for personal communications, respectively, on the Bamfield, Vancouver Island, BC, Calvert Island, BC and Ketchikan, AK populations of U. pugettensis and O. griffenis. Mackenzie Wong, Jeff Crooks and Isabel Kay, assisted and advised us during our February 2020 survey of southern and central California. We thank James T. Carlton, Williams College, Mystic Seaport Maritime Studies Program, Mystic, CT, Amy Chapman, South Beach, Oregon, Andy Cohen, Center for Research on Aquatic Bioinvasions, Richmond, CA, and four anonymous reviewers for extensive, meticulous and helpful critiques of this MS. We dedicate this paper to Clara Jean Chapman 9/9/1926-7/9/2020.

### **Funding Declaration**

Katie Chapman, Marine Research Centre, Swan's Island, Maine, provided financial and logistical assistance for JWC during visits to the Smithsonian Institution. Scott Santagata, LIU, provided *U. affinis* for our analyses. This research was supported in part by the William A. Barton Fund M2038A-RHJC (to John Chapman), Oregon Sea Grant NA270B - RSG NOAA 619 SG (to J. Chapman) and NSF grant IOS-1924623 (to J. Li and J. Chapman). The Hatfield Marine Science Center, CASIZ, UCM and NMNH received and/or provided research specimens and space for this project. No funding source participated in the initial study design, analyses, decisions to publish, or in the preparation of this manuscript.



#### Author Contributions

JWC, RAB, JL, RA, KAH and CNP conceived the research. JWC, JL, RAB, MFM, KAH, CNP, LEE and RA designed sample methods and collected data. JWC, JL, KAH, CNP and RAB analyzed and interpreted data. JWC, JL, MFM, RAB, KAH, CNP, LEE and RA reviewed and edited the final MS.

#### **Additional information**

The data generated and specimens on deposit generated during and/or analyzed during the current study are available from the corresponding authors or collection repositories.

#### **Ethics and Permits**

Ethics approval was not required for this work. None of the target species, including, native *Upogebia* species are yet listed as "special status species" or "species at risk". This project however, was undertaken to document the invasions of *U. major* and *O. griffenis* and find at risk native *Upogebia* species that remain or are no longer present in protected areas. The parks, reserves, and protected areas that we sampled are in place largely to protect marine resources that include native species and are managed by overlapping private, city, military, county, state and federal agency stakeholders. We sampled only where we were able to contact managers to ensure compliance with regulations with appropriate sampling permission. The process of obtaining these permissions required more than 3 months of FTE.

Oregon collections were under the National Marine Fisheries Service and Oregon Department of Fish and Wildlife Scientific Taking Permits 20267, 22209 and 23775.

California Department of Fish and Wildlife (CDFW) does not require Scientific Collection Permits of CDFW staff. CDFW General Use Permit: GM-193610002-20002-001, issued by Melanie Huetter and Steve May both of CDFW, was issued for collection in all California locations in February 2020. Additional required permits, including the permitting organizations and permit numbers were issued to JWC, JL and LEE.

CDFW Specific Use Permit ID: S-193610002-20009-001 issued by Lara Slatoff, CDFW Marine Protected Areas Management Project. This permit approved collection in Marine Protected Areas: Morro Bay Estuary, Morrow Bay State Marine Reserve (SMR), Morro Bay State Park (SMP), Morro Bay State Marine Recreational Management Area (MRMA), Elkhorn Slough National Estuarine Research Reserve (NERR), Elkhorn Slough State Marine Conservation Area (SMCA), Elkhorn Slough SMR, Redwood Shores SMP, Albany Mudflats SMP, Corte Madera Marsh SMP. We thank Kerstin Wasson, Elkhorn Slough NERR, Lexie Bell, Executive Director Morro Bay National Estuary Program, Mike Walgren, California State Parks and Terris Kasteen, CDFW, Redwood Shores Ecological Reserve for their guidances.

California Department of Parks and Recreation (CDPR) permit number 20-820-10 issued by Nita Barve, CDPR. This permit permitted collection in regions under CDPR jurisdiction: Morro Bay State Park, Morro Estuary Natural Reserve, China Camp State Park and China Camp NERR, Moss Landing State Beach, Salinas River state Beach. Thanks to Matt Ferner, Research Coordinator China Camp; Amy Palkovic, and Bree Hardcastle both at CDPR.

United States Department of Interior National Park Service (NPS) Scientific Research and Collecting Permit PORE-2020-SCI-0001, for collection in Point Reyes National Seashore, Drakes Estero, Marin. Issued by Ben Becker, Point Reyes National Seashore.

Kendall-Frost Mission Bay Marsh Reserve, San Diego, research application 44612, managed by Isabelle Kay, reserve manager Kendall-Frost Mission Bay Marsh Reserve.

Research and Monitoring Special use Permit SDB TJS 20201 for collection in Tijuana Slough National Wildlife Refuge (NWR), San Diego Bay NWR, and Tijuana River NERR. Managed by Brian Collins and Jeff Crooks managers for San Diego Bay and Tijuana NWR respectively.

Written or verbal permission and logistical help was provided for: Upper Newport Bay Ecological Reserve, Newport Bay, Amanda Swanson, Orange County Reserve Manager, and Tim Dillingham, Lands Program Supervision; Cabrillo Marsh. Los Angeles, Julianne Passarelli, Cabrillo Marine aquarium; Corvair Lagoon, San Diego, Eileen Maher and Heather Kramp Port of San Diego and; LA Harbor and Port of Los Angeles, Kat Prickett, Port of Los Angeles.

#### References

Asson D, Chapman JW, Dumbauld BR (2017) No evidence that the introduced parasite, Orthione griffenis, causes sex change or differential mortality in the native mud shrimp, Upogebia pugettensis. Aquatic Invasions 12: 213–224, https://doi.org/10.3391/ai.2017.12.2.09

Ahyong S, Costello MJ, Galil BS, Gollasch S, Hutchings P, Katsanevakis S, Lejeusne C, Marchini A, Occhipinti A, Pagad S, Poore GCB, Rius M, Robinson TB, Sterrer W, Turon X, Willan RC, Zhan A (2020) World Register of Introduced Marine Species (WRiMS). Upogebia affinis (Say, 1818 [in Say, 1817-1818]). http://marinespecies.org/introduced/aphia. php?p=taxdetails&id=158389 on 2020-11-12 (accessed 5 January 2021)

- Behrens-Yamada S, Dumbauld BR, Kalin A, Hunt CE, Figlar-Barnes R, Randall A (2005) Growth and persistence of a recent invader in estuaries of the Northeastern Pacific. *Biological Invasions* 7: 309–321, https://doi.org/10.1007/s10530-004-0877-2
- Blowes SA, Supp SR, Antão LH, Bates A, Bruelheide H, Chase JM, Moyes F, Magurran A, McGill B, Myers-Smith IH, Winter M, Bjorkman AD, Bowler DE, Byrnes JEK, Gonzalez A, Hines J, Isbell F, Jones HP, Navarro LM, Thompson PL, Vellend M, Waldock C, Dornelas M (2019) The geography of biodiversity change in marine and terrestrial assemblages. *Science* 366: 339–345, https://doi.org/10.1126/science.aaw1620
- Breitenstein RA, Chapman JW, McGowan MJ (2017) Have you seen this new invader? Pacific Estuarine Research Society and California Estuarine Research Society, Coos Bay, 16-19 March. http://www.pers-erf.org/wp-content/uploads/2015/06/Abstracts-for-PERS.pdf (accessed 15 November 2019)
- Campos E, Campos AR de (1989) Range extension of decapod crustaceans from Bahia Tortugas and vicinity, Baha California Sur, Mexico. *California Fish and Game* 75: 169–183
- Campos E, Campos AR de, Manriquez I (2009) Intertidal Thalassinidean Shrimps (Thalassinidea, Callianassidae and Upogebiidae) of the West Coast of Baja California, Mexico: Annotated Checklist, Key for Identification, and Symbionts. *Crustaceana* 82: 1249–1263, https://doi.org/10.1163/001121609X12481627024454
- Carlton JT (1979) History, biogeography and ecology of the introduced marine and estuarine invertebrates of the Pacific coast of North America, PhD Thesis, University of California, Davis, 904 pp
- Carlton JT (2009) Chapter 2. Deep Invasion Ecology and the Assembly of Communities in Historical Time. In: Rilov G, Crooks JA (eds), Biological Invasions in Marine Ecosystems. 13. Ecological Studies 204, Springer-Verlag, Berlin Heidelberg, pp 13–56, https://doi.org/10. 1007/978-3-540-79236-9 2
- CDFW (2008) California aquatic invasive species management plan. State of California Resources Agency Department of Fish and Game, January 2008, 136 pp. http://ballast-outreachucsgep.ucdavis.edu/files/136967.pdf (accessed 14 October 2019)
- CDFW (2011) Triennial report on the California Department of Fish and Game's marine invasive species program. California Department of Fish and Game, Office of Spill Prevention and Response, Marine Invasive Species Program, December 2011, 54 pp + appendices, https://nrm.dfg.ca.gov/FileHandler.ashx?DocumentID=40420&inline (accessed 14 October 2019)
- CDFW (2019) Index, ftp://ftp.dfg.ca.gov/BayStudy/CatchMatrices/ (accessed 14 October 2019)
- Chapman JW (2000) Climate effects on nonindigenous peracaridan crustacean introductions in estuaries. In: Pederson J (ed), Marine Bioinvasions: Proceedings of a Conference, January 24-27, 1999 Massachusetts Institute of Technology Sea Grant College Program, Cambridge, MA, pp 66–80
- Chapman JW, Breitenstein RA (2017) Here comes *Upogebia major*. Pacific Estuarine Research Society and California Estuarine Research Society, Coos Bay, 16-19 March. http://www.perserf.org/wp-content/uploads/2015/06/Abstracts-for-PERS.pdf (accessed 15 November 2019)
- Chapman JW, Carter CS (2014) A rapid intertidal megafauna survey method applied to Upogebia pugettensis and its introduced parasite, Orthione griffenis. Journal of Crustacean Biology 34: 349–356, https://doi.org/10.1163/1937240X-00002236
- Chapman JW, Miller TW (1999) The odd northeast Pacific records of the bivalve Arctica islandica (Linnaeus, 1767): bait remnants? Festivus 31: 55–57
- Chapman JW, Miller TW, Coan EV (2003) Live seafood species as recipes for invasion. Conservation Biology 17: 1386–1395, https://doi.org/10.1046/j.1523-1739.2003.01016.x
- Chapman JW, Dumbauld BR, Itani G, Markham JC (2012) An introduced Asian parasite threatens northeastern Pacific estuarine ecosystems. *Biological Invasions* 14: 1221–1236, https://doi.org/10.1007/s10530-011-0151-3
- Choi K-H, Kimmerrer W, Smith G, Ruiz GM, Lion K (2005) Post-exchange zooplankton in ballast water of ships entering the San Francisco Estuary. *Journal of Plankton Research* 27: 707–714
- Cloern JE, Jassby AD (2012) Drivers of change in estuarine-coastal ecosystems: Discoveries from four decades of study in San Francisco Bay. *American Geophysical Union* 50: 1–33, https://doi.org/10.1093/plankt/fbi044
- Cloern JE, Jassby AD, Thompson JK, Hieb KA (2007) A cold phase off the East Pacific triggers new phytoplankton blooms in San Francisco Bay. *PNAS* 104: 1856–1865, https://doi.org/10.1073/pnas.0706151104
- Cohen AN, Carlton JT (1995) Biological Study. Nonindigenous Aquatic Nuisance Species in a United States Estuary: A Case Study of the Biological Invasions of the San Francisco Bay and Delta. Washington, D.C., National Oceanographic and Atmospheric Administration for the U.S. Fish and Wildlife Service and the National Sea Grant College Program, Connecticut Sea Grant. NTIS Report Number PB96-166525, 246 pp + Appendix
- Cohen AN, Carlton JT (1997) Transoceanic transport mechanisms: Introduction of the Chinese mitten crab, *Eriocheir sinensis*, to California. *Pacific Science* 51(1): 1–11

Cohen AN, Carlton JT (1998) Accelerating invasion rate in a highly invaded estuary. *Science* 279: 555–558, https://doi.org/10.1126/science.279.5350.555

Cohen AN, Carlton JT, Fountain MC (1995) Introduction, dispersal and potential impacts of the green crab *Carcinus maenas* in San Francisco Bay, California. *Marine Biology* 122: 225–237

Crooks JA (2005) Lag times and exotic species: The ecology and management of biological invasions in slow-motion. *Ecoscience* 12: 316–329, https://doi.org/10.2980/i1195-6860-12-3-316.1

- D'Andrea AF, DeWitt TH (2009) Geochemical ecosystem engineering by the mud shrimp Upogebia pugettensis (Crustacea: Thalassinidae) in Yaquina Bay, Oregon: Density-dependent effects on organic matter remineralization and nutrient cycling. Limnology and Oceanography 54: 1911–1932, https://doi.org/10.4319/lo.2009.54.6.1911
- Dumbauld BR, Bosley KM (2018) Recruitment ecology of burrowing shrimps in US Pacific Waters. *Estuaries and Coasts* 41: 1848–1867, https://doi.org/10.1007/s12237-018-0397-4
- Dumbauld BR, Armstrong DA, Feldman KL (1996) Life-history characteristics of two sympatric thalassinidean shrimps, *Neotrypaea californiensis* and *Upogebia pugettensis*, with implications for oyster culture. *Journal of Crustacean Biology* 16: 689–708, https://doi.org/10.2307/1549190
- Dumbauld BR, Holden DL, Langness OP (2008) Do sturgeon limit burrowing shrimp populations in Pacific Northwest Estuaries? *Environmental Biology of Fish* 83: 283–296, https://doi.org/10.1007/s10641-008-9333-y
- Dumbauld BR, Chapman JW, Torchin ME, Kuris AM (2011) Is the collapse of mud shrimp (Upogebia pugettensis) populations along the Pacific coast of North America caused by outbreaks of a previously unknown bopyrid isopod parasite (Orthione griffenis)? Estuaries and Coasts 34: 336–350, https://doi.org/10.1007/s12237-010-9316-z
- Dumbauld BR, McCoy LM, DeWitt TH, Chapman JW (2021) Estimating long-term trends in populations of two ecosystem engineering burrowing shrimps in Pacific Northwest (USA) estuaries. *Hydrobiologia* 848: 993–1013, https://doi.org/10.1007/s10750-021-04544-7
- Eriksson BK, Hillebrand H (2019) Rapid reorganization of global biodiversity. *Science* 366: 308–309, https://doi.org/10.1126/science.aaz4520
- Fofonoff PW, Ruiz GM, Steves BP, Simkanin C, Carlton JT (2021) National Exotic Marine and Estuarine Species Information System. http://invasions.si.edu/nemesis/ (accessed 7 July 2021)
- GBIF (2019) The Global Biodiversity Information Facility. What is GBIF? https://www.gbif.org/ what-is-gbif (accessed 3 November 2019)
- Golubinskaya DD, Korn OM, Kornieinko ES (2016) Seasonal dynamics and distribution of burrowing shrimp larvae of the infraorders Gebiidea and Axiidea in Amursky and Ussuriysky Bays, the Sea of Japan. *Russian Journal of Marine Biology* 42: 204–214, https://doi.org/10.1134/S1063074016030044
- Griffen BD (2009) Effects of a newly invasive parasite on the burrowing mud shrimp, a widespread ecosystem engineer. *Marine Ecology Progress Series* 391: 73–83, https://doi.org/10.3354/meps08228
- Hall J (2010) Morro Bay Invasive Species Action Plan. Morro Bay National Estuary Program, 24 pp. http://knowledge.mbnep.org/morro/files/ISAP%20high%20res.pdf (accessed 1 January 2021)
- Hart JFL (1937) Larval and adult stages of British Columbia Anomura. Canadian Journal of Research 18D: 179–220, https://doi.org/10.1139/cjr37d-017
- Hieb KA (2011) 2010 Status and Trends Report Common Crabs of the San Francisco Estuary. *IEP Newsletter* 24(4): 1–10
- Hedgepeth JW (1979) San Francisco Bay the unsuspected estuary. A history of researches. In: Conomos TJ (ed), San Francisco Bay: The Urbanized Estuary. Pacific Division, American Association for the Advancement of Science, San Francisco, California, pp 9–29
- Hong J-S, Lee C-L (2014) First Finding of the Mud Shrimp Upogebia yokoyai Makarov, 1938 (Crustacea: Decapoda: Upogebiidae) in Korean Waters. Ocean and Polar Research 36: 233–244, https://doi.org/10.4217/OPR.2014.36.3.235
- Hong J-S, Lee C-L, Min G-S (2015) Occurrence of Orthione griffenis Markham, 2004 (Isopoda: Bopyridae), parasite of the mud shrimp Upogebia major (de Haan, 1841) in South Korean waters, and its implications with respect to marine bioinvasion. Journal of Crustacean Biology 35: 605–615, https://doi.org/10.1163/1937240X-00002361
- Hooper R (2006) Mud shrimp. The Japan Times, https://www.japantimes.co.jp/life/2006/02/08/ environment/mud-shrimp/ (accessed 5 January 2021)
- IEP (2019) Interagency-Ecological Program. California Estuaries Portal. https://water.ca.gov/Programs/ Environmental-Services/Interagency-Ecological-Program/Data-Portal (accessed 12 October 2019)
- iNaturalist (2019) Upogebia pugettensis. https://www.inaturalist.org/taxa/117662-Upogebia-pugettensis (accessed 20 June 2021)
- Inoue Y, Matsui T, Ono T (2002) An outbreak of Vibrio vulnificus infection in Kumamoto, Japan, 2001. Archives of Dermatology 140: 888–889, https://doi.org/10.1001/archderm.140.7.888
- Inoue Y, Ono T, Matsui T, Miyasaka J, Kinoshita Y, Ihn H (2008) Epidemiological survey of Vibrio vulnificus infection in Japan between 1999 and 2003. Journal of Dermatology 35: 129–139, https://doi.org/10.1111/j.1346-8138.2008.00432.x
- Itani G (2004) Host specialization in symbiotic animals associated with thalassinidean shrimps in Japan. In: Tamaki A (ed), Proceedings of the Symposium on "Ecology of Large Bioturbators in Tidal Flats and Shallow Sublittoral Sediments - From Individual Behavior to Their Role as Ecosystem Engineers", 1-2 November 2003. Nagasaki University, Nagasaki, pp 33–43

- Jackson KJ, Chapman JW, Dumbauld BR (2011) Size dependent burrowing competence of North American blue mud shrimp, *Upogebia pugettensis* [abstract]. In: ASLO (ed), ASLO Limnology and Oceanography in a Changing World: Book of Abstracts. San Juan, Puerto Rico, February 13-18, 2011
- Jensen GC (2014) Crabs and shrimps of the Pacific Coast: A guide to shallow-water decapods from southeastern Alaska to the Mexican border. 2<sup>nd</sup> ed. MolaMarine, Bremerton, Washington, xiv + 240 pp
- Kang BJ, Nanri T, Lee JM, Saito H, Han CH, Hatakeyama M, Saigusa M (2007) Vitellogenesis in both sexes of gonochoristic mud shrimp, Upogebia major (Crustacea): Analyses of vitellogenin gene expression and vitellogenin processing. Comparative Biochemistry and Physiology, Part B 149: 589–598, https://doi.org/10.1016/j.cbpb.2007.12.003
- Kinoshita K (2002) Burrow structure of the mud shrimp Upogebia major (Decapoda, Thalassinidea: Upogebiidae). Journal of Crustacean Biology 22: 474–480, https://doi.org/10.1163/20021975-99990255
- Kinoshita K, Wada M, Kogure K, Furota T (2008) Microbial activity and accumulation of organic matter in the burrow of the mud shrimp, *Upogebia major* (Crustacea: Thalassinidea). *Marine Biology* 153: 277–283, https://doi.org/10.1007/s00227-007-0802-1
- Konishi K (1989) Larval development of the mud shrimp Upogebia (Upogebia) major (De Haan) (Crustacea: Thalassinidea:Upogebiidae) under laboratory conditions, with comments on larval characters of thalassinid families. Bulletin National Research Institute Aquaculture 12: 1–17
- Kuris AM, Sadeghian PS, Carlton JT (2007) Keys to decapod Crustacea. In: Smith RI, Carlton JT (eds), Light's Manual: Intertidal Invertebrates of the Central California Coast. 3<sup>rd</sup> ed. University of California Press, Berkeley, pp 385–412
- Li C, Reimers CE, Chapman JW (2020) Microbiome analyses and presence of cable bacteria in the burrow sediment of *Upogebia pugettensis*. *Marine Ecology Progress Series* 648: 79–94, https://doi.org/10.3354/meps13421
- Lockington WN (1878) Remarks upon the Thalassinidea and Astacidea of the Pacific coast of North America, with the description of a new species. *The Annals and Magazine of Natural History* 5: 299–300, https://doi.org/10.1080/00222937808682429
- Lowe S, Browne M, Boudjelas S, De Poorter M (2000) 100 of the World's worst invasive alien species A selection from the Global Invasive Species Database. Published by The Invasive Species Specialist Group (ISSG) a specialist group of the Species Survival Commission (SSC) of the World Conservation Union (IUCN), 12 pp. http://www.issg.org/pdf/publications/ worst 100/english 100 worst.pdf
- Manning RB (1975) Two methods for collecting decapods in shallow water. Crustaceana 29: 317–319, https://doi.org/10.1163/156854075X00450
- McGowan JA, Cayan DR, Dorman LRM (1998) Climate-ocean variability and ecosystem response in the northeast Pacific. *Science* 281: 210–217, https://doi.org/10.1126/science.281. 5374.210
- McGowan MF (2010) Longfin smelt monitoring during dredging of the Pinole Shoal Channel in San Pablo Bay, California. June 2010 Report Prepared for U. S. Army Corps of Engineers, San Francisco. Contract GS-10F-0335R, Environmental Cost Management 3525 Hyland Ave., Suite 200, Costa Mesa, CA 92626, 7/20/ 2010, 37 pp
- McGowan M, Chapman J, Breitenstein R, Cohen A, Hieb K (2012) Invasion of San Francisco Bay by Upogebia major: a newly recognized non-native species with potentially large ecosystem consequences. Bay-Delta Science Conference, Sacramento Convention Center, Sacramento, California 16-18 Oct. 2012, https://scienceconf2012.deltacouncil.ca.gov/sites/default/ files/documents/abstracts/oral/C1SFBayEcologyBDSC2012.pdf (accessed 15 November 2019)
- Nichols FH (1973) A review of benthic faunal surveys in San Francisco Bay. US Geological Survey Circular 677, 20 pp, https://doi.org/10.3133/cir677
- Nichols FH, Cloern JE, Luoma SN, Peterson DH (1986) The modification of an Estuary. Science 231: 567–573, https://doi.org/10.1126/science.231.4738.567
- Pascal L, Maire O, Deflandre B, Romero-Ramirez A, Gremare A (2019) Linking behaviours, sediment reworking, bioirrigation and oxygen dynamics in a soft-bottom ecosystem engineer: The mud shrimp Upogebia pusilla (Petagna 1792). Journal of Experimental Marine Biology and Ecology 516: 67–78, https://doi.org/10.1016/j.jembe.2019.05.007
- Pillay D, Branch GM, Forbes AT (2007) The influence of bioturbation by the sand prawn Callianassa kraussi on feeding and survival of the bivalve Eumarcia paupercula and the gastropod Nassarius kraussianus. Journal of Experimental Marine Biology and Ecology 344: 1–9, https://doi.org/10.1016/j.jembe.2006.10.044
- Pyšek P, Hulme PE, Simberloff D, Bacher S, Blackburn TM, Carlton JT, Dawson W, Essl F, Foxcroft LC, Genovesi P, Jeschke JM, Kühn I, Liebhold AM, Mandrak NE, Meyerson LA, Pauchard A, Pergl J, Roy HE, Seebens H, van Kleunen M, Vilà M, Wingfield MJ, Richardson DM (2020) Scientists' warning on invasive alien species. *Biological Reviews* 95: 1511–1534, https://doi.org/10.1111/brv.12627



Repetto MF, Griffen BD (2011) Physiological consequences of a parasite infection in the burrowing mud shrimp, Upogebia pugettensis, a widespread ecosystem engineer. Marine and Freshwater Research 63: 60–67, https://doi.org/10.1071/MF11158

Ricketts EF, Calvin J, Hedgepeth JW (1985) Between Pacific Tides. 5<sup>th</sup> edition, revised DW Phillips, Stanford University Press, 652 pp

- Ruiz GM, Fofonoff PW, Steves BP, Carlton JT (2015) Invasion history and vector dynamics in coastal marine ecosystems: A North American perspective. Aquatic Ecosystem Health & Management 18: 299–311, https://doi.org/10.1080/14634988.2015.1027534
- Sakai K (2006) Upogebiidae of the world (Decapoda, Thalassinidea). Crustaceana Monographs 6, Brill Boston, 185 pp
- Sato A, Morinaga J, Henmi Y, Itani G (2013) New record of the Japanese mud shrimp, Upogebia major, from Kochi Prefecture, Japan. Kuroshio Science 6: 238–242 [in Japanese]
- Schaeffer K, McGourty K, Cosentino-Manning N (eds) (2007) Report on the subtidal habitats and associated biological taxa in San Francisco Bay. NOAA Santa Rosa Office. https://babel.hathitrust.org/cgi/pt?id=uc1.31210025005024&view=1up&seq=16 (accessed 07 July 2021)
- Schemel LE, Ota AY, Harmon JG, Shay JM Adorador RN (1988) Benthic macrofauna and ancillary data for San Francisco Bay, California, March - November 1987. U.S. Geological Survey, Open-File Report 88-192, Water Resources Board, Sacramento, CA, https://doi.org/ 10.3133/ofr88192
- Schemel LE, Ota AY, Harmon JG, Shay JM Adorador RM (1990) Benthic macrofauna and ancillary data for San Francisco Bay, California, January - November 1988. U.S. Geological Survey, Open-File Report 88-192, Water Resources Board, Sacramento, CA, https://doi.org/ 10.3133/ofr89596
- Schmitt WL (1921) The marine decapod Crustacea of California. University of California Publications in Zoology 1: 1–470
- Schopf TJM (1978) Fossilization Potential of an Intertidal Fauna: Friday Harbor, Washington. Paleobiology 4: 261–270, https://doi.org/10.1017/S0094837300005996
- Schooler S, Yamada S, Andreasen K (2020) Status of green crabs in Coos Bay: Monitoring report 2020. South Slough National Estuarine Research Reserve, 9 pp. https://www.oregon.gov/ dsl/SS/Documents/Green Crab report 2020 Coos Bay SSNERR.pdf (accessed 31 January 2021)
- Scianni C, Ceballos Osuna L, Dobroski N, Falkner M, Thompson J, Nedelcheva R (2019) 2019 Biennial report on the California Marine Invasive Species Program. California State Legislature, California State Lands Commission Marine Environmental Protection Division, February, 2019, 123 pp. https://www.slc.ca.gov/wp-content/uploads/2019/02/2019\_MISPBiennial\_ FINAL.pdf (accessed 2 November 2019)
- Simon CA, van Niekerk HH, Burghardt I, ten Hove HA, Kupriyanova EK (2019) Not out of Africa: Spirobranchus kraussii (Baird, 1865) is not a global fouling and invasive serpulid of Indo-Pacific origin. Aquatic Invasions 14: 221–249, https://doi.org/10.3391/ai.2019.14.2.05
- Smithsonian Institution (2019) Department of Invertebrate Zoology Collections, https://collections. nmnh.si.edu/search/iz/ (accessed 11 October 2019)
- Smith AE, Chapman JW, Dumbauld BR (2008) Population structure and energetics of the bopryid isopod parasite Orthione griffenis in mud shrimp Upogebia pugettensis. Journal of Crustacean Biology 28: 228–233, https://doi.org/10.1651/0278-0372(2008)028[0228:PSAEOT]2.0.CO;2
- Stenzel LE, Huber HR, Page GW (1976) Feeding behavior and diet of the long-billed curlew and willet. *Wilson Bulletin* 88: 314–332
- Sumner FB, Louderback GD, Schmitt WL Johnston EC (1914) A report upon the physical conditions in San Francisco Bay, based upon the operations of the United States fisheries steamer "Albatross" during the years 1912 and 1913. University of California Press 14(1): 1–198
- Strait of Georgia Data Center (2020) Aquatic invasive species: European green crab. University of British Columbia, Institute for the Oceans and Fisheries, http://sogdatacentre.ca/biota/aquaticinvasive-species/ (accessed 25 December 2020)
- Takeuchi S, Takahara Y, Agata Y, Nasuda J, Fumihiko Y, Tamaki A (2013) Response of suspension-feeding clams to natural removal of bioturbating shrimp on a large estuarine intertidal sandflat in Western Kyushu, Japan. *Journal of Experimental Marine Biology and Ecology* 448: 308–320, https://doi.org/10.1016/j.jembe.2013.07.018
- Takeuchi T, Fumihiko Yamada F, Shirozu H, Ohashi S, Tamaki A (2015) Burrowing ability as a key trait in the establishment of infaunal bivalve populations following competitive release on an extensive intertidal sandflat. *Journal of Experimental Marine Biology and Ecology* 466: 9–23, https://doi.org/10.1016/j.jembe.2015.01.011
- Thomsen PF, Willerslev E (2015) Environmental DNA An emerging tool in conservation for monitoring past and present biodiversity. *Biological Conservation* 183: 4–18, https://doi.org/ 10.1016/j.biocon.2014.11.019
- Thompson RK (1972) Functional morphology of the hind-gut gland of *Upogebia pugettensis* (Crustacea, Thalassinidea) and its role in burrow construction. Ph. D. Thesis, University of California, Berkeley, 202 pp



- Thompson RK, Pritchard AW (1969) Respiratory Adaptations of Two Burrowing Crustaceans, Callianassa californiensis and Upogebia pugettensis (Decapoda, Thalassinidea). Biological Bulletin 136: 274–287, https://doi.org/10.2307/1539820
- UMLAW (2019) Unusual Marine Life of Alaska. https://www.facebook.com/groups/1209371232504604/ (accessed 17 January 2021)
- USBF (1921) Dredging and hydrographic records of the U. S. Fisheries Steamer "Albatross," 1911-1920. Appendix III to the Report of the U. S. Commissioner of Fisheries for 1920 (Document No. 897), 190 pp. ftp://ftp.library.noaa.gov/docs.lib/htdocs/rescue/cof/COF\_1920.pdf (accessed 14 January 2021)
- Whalen MA, Millard-Martin BR, Cox KD, Lemay MA, Paulay G (2020) Poleward range expansion of invasive bopyrid isopod, *Orthione griffenis* Markham, 2004, confirmed by establishment in central British Columbia, Canada. *BioInvasions Records* 9: 538–548, https://doi.org/10.3391/bir.2020.9.3.09
- Williams AB (1986) Mud Shrimps, Upogebia, from the Eastern Pacific (Thalassinoidea: Upogebiidae). San Diego Society of Natural History, Memoir 14: 3–60
- Williams AB (1993) Mud shrimps, Upogebiidae, from the Western Atlantic (Crustacea: Decapoda: Thalassinidea). Smithsonian Contributions to Zoology 544: 1–77, https://doi.org/10.5479/si. 00810282.544
- Williams SL, Davidson IC, Pasari JR, Ashton GV, Carlton JT, Crafton RE, Fontana RE, Grosholz ED, Miller AW, Ruiz GM, Zabin CJ (2013) Managing multiple vectors for marine invasions in an increasingly connected world. *BioScience* 63: 952–966, https://doi.org/10. 1525/bio.2013.63.12.8
- Yamada SB, Thomson RE, Gillespie GE, Norgard TC (2017) Lifting Barriers to Range Expansion: the European Green Crab Carcinus maenas (Linnaeus, 1758) Enters the Salish Sea. Journal of Shellfish Research 36: 201–208, https://doi.org/10.2983/035.036.0121

#### Supplementary material

The following supplementary material is available for this article:

Appendix 1. Records and material examined.

Appendix 2. Upogebia pugettensis in San Francisco Bay 1878 to 2020.

Table S1. Species, localities, collection dates, latitudes and longitudes, specimens, depths, collectors, archiving institutions and catalogue numbers.

Figure S1. Albatross specimen (USNM 213285) of Upogebia affinis (from Williams 1986) (USNM 213285).

Figure S2. Photographic records of Orthione griffenis, Upogebia pugettensis and Upogebia major.

Figure S3. Photographic records of Upogebia pugettensis.

Figure S4. Natural log clam abundances at IEP Stations 41A-C in San Pablo Bay, 1996 to 2015.

This material is available as part of online article from:

http://www.reabic.net/aquaticinvasions/2021/Supplements/AI\_2021\_Chapman\_etal\_SupplementaryMaterial.pdf http://www.reabic.net/aquaticinvasions/2021/Supplements/AI\_2021\_Chapman\_etal\_SupplementaryTables.xlsx