

#### Copyrighted Material

#### Credits

Cover, © Mitsuhiko Imamori/Minden Pictures/FLPA and © Dwight Kuhn/Dwight Kuhn Photography; TOC, © Ted Kinsman/Kinsman Physics Productions/Photolibrary; 4, © Mitsuhiko Imamori/Minden Pictures; 6T, © Lynette Schimming; 6C, © Asankowski/F1 Online/Photolibrary; 6B, © EcoPrint/Shutterstock; 7, © Roger Steene/Image Quest Marine; 8, © Mitsuhiko Imamori/Minden Pictures; 9, © Dwight Kuhn/Dwight Kuhn Photography; 11, © Nature Production/Nature Picture Library; 12T, © James P. Rowan; 12B, © Dwight Kuhn/Dwight Kuhn Photography; 13, © Mitsuhiko Imamori/Minden Pictures; 14T, © Dwight Kuhn/Dwight Kuhn/Photography; 16, © Nature Production/Nature Picture Library; 17, © Mitsuhiko Imamori/Minden Pictures; 18T, © Stephen Dalton/NHPA/Photoshot; 18C, © Mitsuhiko Imamori/Minden Pictures/FLPA; 19, © John Devries/Tips Italia/Photolibrary; 20, © Lynette Schimming; 21, © Mitsuhiko Imamori/Minden Pictures/FLPA; 22TL, © Zigmund Leszczynski/Photolibrary; 22TR, © Asankowski/F1 Online/Photolibrary; 22BL, © Dwight Kuhn/Dwight Kuhn Photography; 22BR, © Kimberly Ann Reinick/ Shutterstock; 22Spot, © Joseph Calev/iStockphoto; 23TL, © Dwight Kuhn/Dwight Kuhn Photography; 23TR, © Jim Wehtje/ Photodisc/Getty Images; 23BL, © Kurt\_G/Shutterstock; 23BR, © Joseph Calev/Shutterstock; 24, © arlindo71/iStockphoto.

Publisher: Kenn Goin

Editorial Director: Adam Siegel Creative Director: Spencer Brinker Original Design: Dawn Beard Creative Photo Researcher: Q2A Media: Poulomi Basu

Library of Congress Cataloging-in-Publication Data

Smith, Molly, 1974—
Roly-poly pillbugs / by Molly Smith.
p. cm. — (No backbone! The world of invertebrates)
Includes bibliographical references.
ISBN-13: 978-1-59716-754-3 (library binding)
ISBN-10: 1-59716-754-1 (library binding)
1. Wood lice (Crustaceans)—Juvenile literature. I. Title.

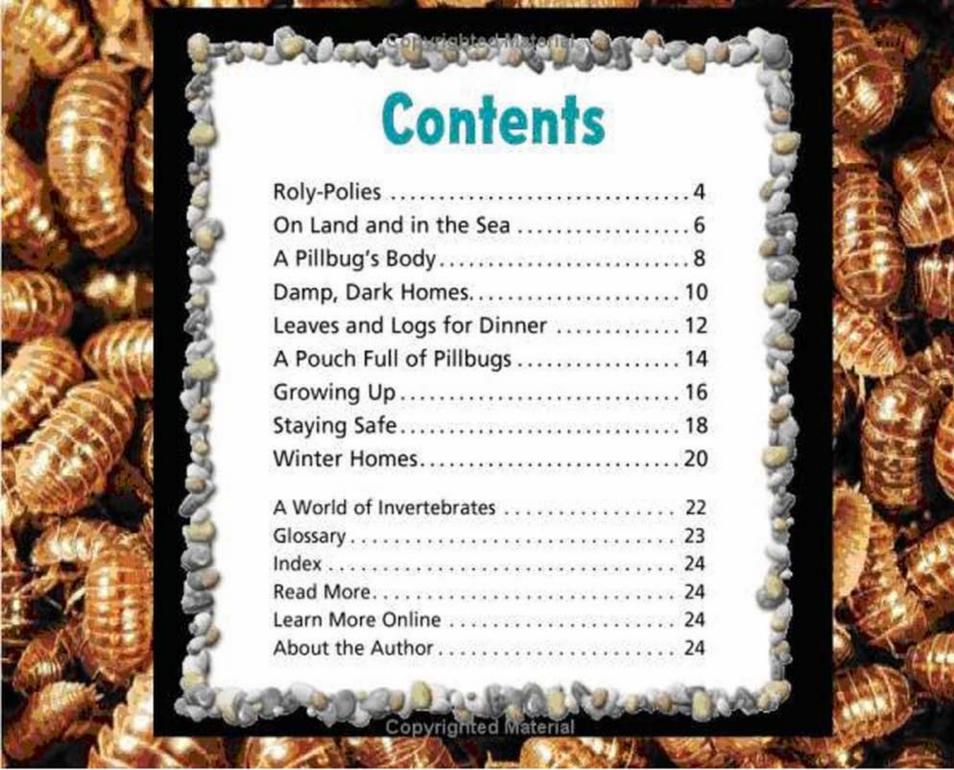
QL444.M34565 2009 595.3'72—dc22


#### 2008042378

Copyright © 2009 Bearport Publishing Company, Inc. All rights reserved. No part of this publication may be reproduced in whole or in part, stored in any retrieval system, or transmitted in any form or by any means, electronic, mechanical, photocopying, recording, or otherwise, without written permission from the publisher.

For more information, write to Bearport Publishing Company, Inc., 101 Fifth Avenue, Suite 6R, New York, New York 10003. Printed in the United States of America.

10987654321







# On Land and in the Sea

Many people think that pillbugs are **insects**—just like ants, bees, and beetles.

These little creepy-crawlers are not insects, however.

Instead, they belong to a large group of animals that includes shrimp, lobsters, and crabs.

Most of the animals in this group live underwater.

Pillbugs, however, live on land.











# A Pillbug's Body

There are about 4,000 kinds of pillbugs.

Most are about one-half inch (1.27 cm) long.

All of them have three main body parts—a head, a middle part, and an end part called the abdomen.

All of their bodies also have a covering called an exoskeleton.

The top part of the exoskeleton is made up of hard, thick plates.





### Damp, Dark Homes

Crabs, lobsters, and other relatives of the pillbug use body parts called gills to breathe underwater.

Pillbugs also use gills to breathe—but they use them on land.

To do so, they have to stay only in wet, moist places.

Rotting logs and piles of rocks or leaves are some of the dark, damp spots where pillbugs live.





# Leaves and Logs for Dinner

In the cool of the night, pillbugs come out to look for food.

They mainly eat parts of dead plants.

They are often found chewing on fallen leaves or rotting logs.

Sometimes pillbugs eat parts of living plants, too.

A pillbug has a large pair of **antennas** on its head that it uses for feeling and smelling. The antennas help the pillbug find its food.







# A Pouch Full of Pillbugs

Just like adult pillbugs, baby pillbugs need water to live.


They start out as eggs, protected in a watery pouch that a mother pillbug carries under her body.

After a few weeks, the eggs hatch inside the pouch.

The baby pillbugs stay in the pouch for another few weeks.

Then they are ready to start living on land.





in pouch

A mother pillbug can carry up to 200 eggs in her pouch.



## **Growing Up**

A baby pillbug looks like a tiny, white adult.

While it is growing to full size, it sheds its old exoskeleton and forms a new, bigger one several times.

This change is called molting.

With each molt, the pillbug becomes darker.

At first, a baby pillbug has only six pairs of legs. It grows its seventh pair after it molts for the first time.





## **Staying Safe**

Spiders, lizards, frogs, birds, and shrews all like to eat pillbugs.

Luckily, a pillbug has ways of staying safe from these enemies.

Its dull color blends in with the earth and helps it stay hidden.

If a pillbug is still found by an enemy, it can roll up into a ball to protect the softer parts of its body.

The hard plates on the pillbug's covering make it hard for the enemy to bite into it.











### **Winter Homes**

Pillbugs do not like cold weather.

The ones that live in cold places make burrows for the winter.

These homes may be in logs, under old boards, or even in buildings.

The pillbugs go to sleep inside them.

They stay in their burrows during the winter.

In the spring, they come back out and return to their roly-poly lives.







### A World of Invertebrates

An animal that has a skeleton with a **backbone** inside its body is a *vertebrate* (VUR-tuh-brit). Mammals, birds, fish, reptiles, and amphibians are all vertebrates.

An animal that does not have a skeleton with a backbone inside its body is an *invertebrate* (in-VUR-tuh-brit). More than 95 percent of all kinds of animals on Earth are invertebrates.

Some invertebrates, such as insects and spiders, have hard skeletons—called exoskeletons—on the outside of their bodies. Other invertebrates, such as worms and jellyfish, have soft, squishy bodies with no exoskeletons to protect them.

Here are four animals that are related to pillbugs. Like pillbugs, they are all invertebrates.



Lobster



Shrimp



Crayfish



Crab

## Glossary



antennas
(an-TEN-uhz)
the long, thin
body parts on
a pillbug's head
used for feeling
and smelling



backbone
(BAK-bohn)
a group of
connected bones
that run along
the backs of some
animals, such as
dogs, cats, and fish;
also called a spine



insects
(IN-sekts) small
animals that have
six legs, three
main body parts,
two antennas,
and a hard
covering called an
exoskeleton



segments (SEG-muhnts) strip-shaped parts of a pillbug's body

#### Index

**abdomen** 8–9

antennas 12

**babies** 14–15, 16–17

backbone 22

**burrows** 20

**crabs** 6, 10, 22

crayfish 22

eggs 14

enemies 18-19

exoskeleton 8, 16,

22

**food** 12

giant deep-sea

isopod 7

gills 10

homes 10-11, 20

**insects** 6, 9, 22

**legs** 9, 16

life cycle 14–15,

16-17

life span 21

**lobsters** 6, 10, 22

molting 16

**pouch** 14–15

segments 9

**shrimp** 6, 22

size 8

winter 20

#### **Read More**

Himmelman, John.

A Pill Bug's Life. New York: Children's Press (1999).

Pyers, Greg. Pill Bugs Up

Close. Chicago: Raintree

(2005).

St. Pierre, Stephanie.

*Pillbug.*Chicago:

Heinemann Library (2008).

#### **Learn More Online**

To learn more about pillbugs, visit

www.bearportpublishing.com/NoBackbone-CreepyCrawlers

#### **About the Author**

Molly Smith has written many nonfiction books and textbooks for children. She lives with her husband and two daughters in Norwalk, Connecticut, where they like to hunt for pillbugs by their stone wall.

